# NEW GOLD RAINY RIVER MINE APPENDIX P OFF-SITE GROUNDWATER MONITORING RESULTS



# **2021 Offsite Groundwater Monitoring Report**

Prepared By:

New Gold Inc. Rainy River Mine 5967 HWY 11/71, P.O. Box 5 Emo, ON POW 1E0

> T 807-234-8200 F 807-482-2834

www.newgold.com

### Introduction

New Gold Inc. (New Gold) is currently operating and will eventually reclaim an open pit and underground gold mine, the Rainy River Mine (RRM). Through the Environmental Assessment process for construction and operation of the RRM, New Gold committed to an offsite well water quality program. The condition states:

A groundwater level (flow) and quality monitoring program of regular sampling and dipping of dedicated monitoring wells will be implemented to confirm that no area wells are affected by the mine. Furthermore, local well owners will be asked to participate in a well water quality program to monitor water quality in their wells.

The 2021 offsite groundwater sampling program was completed by the New Gold Environment Team in late October and early November with 13 local well owners participating.

### **Water Level Measurement**

To date, water level data has not been gathered as a part of the offsite groundwater monitoring program. When the program started in 2017, New Gold asked the monitoring program participants if they would consent to New Gold measuring the water level in their wells. The general response was to decline, due to concern of well contamination. New Gold Rainy River has since invested in a sonic water level meter that uses sound waves to measure well water level, which does not require any equipment to be placed in the well to record the water level. Access to the well will be necessary to complete a water level measurement. New Gold will contact you to obtain your consent for a well water level measurement in 2022.

## **Water Chemistry Summary**

The 13 local wells were sampled and analyzed for the same parameters that New Gold Rainy River Mine analyzes for their Regulatory site groundwater monitoring network. Where possible, samples were collected at a location representative of the water quality directly in the local well (pre-treatment) after 20 liters of water (one pail) was purged from each well/tap.

The 2021 offsite groundwater sample results are compared against 2017, 2018, 2019 and 2020 sample results, where available. The results are also compared to the Ontario Provincial Water Quality Objectives (PWQO) and Ontario Drinking Water Standards (ODWS), where a limit exists for the parameters tested. The Ontario PWQO were established to protect aquatic life, water resources, and recreational water users. For more information about the Ontario PWQO, call or visit the website for the Ontario Ministry of Environment, Conservation and Parks (MECP). The ODWS, under Ontario Regulation 169/03, are a set of standards to ensure the safety of drinking water. For more information about the ODWS, call or visit the website for the Ontario MECP.

All groundwater results were within the Ontario PWQO standards apart from elevated results for arsenic (4), cobalt (3), copper (10), iron (10), lead (3), phosphorus (3), uranium (3) and zinc (4). Results highlighted in yellow exceeded the PWQO. All groundwater results were within the ODWS.

Table 1 presents the offsite groundwater well water chemistry results for 2021. Where the dissolved metals value is higher than the total metals value, the value was confirmed by re-analysis. Figures 1 through 8 show each parameter where total metal measured higher than the PWQO. Individual well result summaries are available in Table 2.

Table 1: Off Site Groundwater 2021 Water Chemistry Sample Results

Sample ID					OF02	OF03	OF04	OF06	OF07	OF08	OF09	OF10	OF11	OF12	OF13	OF14	OF100	OF32	OFFB
Date Sampled					10/26/2021	10/26/2021	10/26/2021	10/26/2021	10/26/2021	10/26/2021	10/26/2021	10/26/2021	10/27/2021	10/27/2021	10/27/2021	10/27/2021	10/27/2021	11/5/2021	10/27/2021
Time Sampled					11:10:00 AM	9:30:00 AM	10:40:00 AM	10:55:00 AM	10:20:00 AM	9:10:00 AM	1:00:00 PM	12:45:00 PM	1:05:00 PM	2:00:00 PM	1:30:00 PM	1:20:00 PM	12:00:00 PM	2:45:00 PM	2:00:00 PM
Date Received					29-Oct-2021	29-Oct-2021	29-Oct-2021	29-Oct-2021	29-Oct-2021	29-Oct-2021	29-Oct-2021	29-Oct-2021	29-Oct-2021	29-Oct-2021	29-Oct-2021	29-Oct-2021	29-Oct-2021	11-Nov-2021	29-Oct-2021
ALS Sample ID					L2656950-1	L2656950-2	L2656950-3	L2656950-4	L2656950-5	L2656950-6	L2656950-7	L2656950-8	L2656950-9	L2656950-10	L2656950-11	L2656950-12	L2656950-13	L2661665-1	L2656950-14
Parameter	Lowest Detection Limit	Units	PWQO	ODWS															
Anions and Nutrients	Cilit																		
Chloride (CI)	0.1	mg/L			4.91	11	71.9	75.6	9.05	76.4	1.64	15.9	8.87	2.99	1.12	5.24	2.96	0.2	0.1
Total Kjeldahl Nitrogen	0.05	mg/L			0.73	0.297	0.458	0.356	0.392	0.107	0.352	0.633	0.302	0.337	0.24	0.052	0.372	0.587	0.05
Physical Tests																			
Conductivity (EC)	1	uS/cm			908	835	1160	1120	1030	965	988	769	932	702	893	822	698	973	0.4
Hardness (as CaCO3)	0.51	mg/L			441	409	548	1.37	427	448	498	334	502	322	460	0.81	326	467	0.51
pH	0.1	pН	6.5-8.5	6.5-8.5	7.92	7.59	7.67	7.7	7.87	7.58	7.79	7.76	7.63	8.06	7.74	8.41	8.08	7.75	5.45
Total Dissolved Solids	10	mg/L			504	458	648	648	554	580	526	412	486	384	462	460	402	534	2
Anions and Nutrients																			
Alkalinity, Total (as CaCO3)	2	mg/L			517	469	557	503	548	428	576	416	546	387	526	390	385	562	0.4
Ammonia, Total (as N)	0.005				0.372	0.094	0.05	0.004	0.282	0.056	0.242	0.242	0.046	0.268	0.014	0.01	0.272	0.044	0.002
Nitrate (as N)		mg/L		10	0.002	0.042	1.32	0.176	0.038	0.01	0.002	0.322	0.026	0.002	0.63	0.002	0.002	0.61	0.002
Nitrite (as N)		mg/L		1	0.001	0.001	0.002	0.001	0.001	0.001	0.001	0.002	0.001	0.001	0.001	0.001	0.001	0.001	0.001
Sulfate (SO4)	0.3	mg/L			34.1	16.7	24.2	13.4	78.5	11.6	37.3	10.3	7.45	29.3	18.9	62.2	28.8	11.5	0.05
Cyanides																			
Cyanide, Weak Acid Diss	0.002				0.0001	0.0001	0.0001	0.0001	0.0001	0.0001	0.0001	0.0001	0.0001	0.0001	0.0001	0.0001	0.0002	0.0001	0.0001
Cyanide, Total			0.005	0.2	0.0002	0.0004	0.0002	0.0002	0.0002	0.0002	0.0002	0.0002	0.0004	0.0002	0.0002	0.0002	0.0008	0.0002	0.0002
Cyanide, Free	0.002	mg/L		0.2	0.0004	0.0003	0.0002	0.0002	0.0001	0.0003	0.0002	0.0001	0.0001	0.0001	0.0001	0.0001	0.0001	0.0001	0.0001
Total Metals																			
Aluminum (Al)-Total	0.005		0.075		0.0012	0.0052	0.0002	0.0182	0.003	0.0002	0.0042	0.01	0.0056	0.0006	0.0022	0.0012	0.0006	0.0018	0.0002
Antimony (Sb)-Total	0.0006	- 0.	0.02		0.00005	0.0001	0.00035	0.00007	0.00002	0.00002	0.00003	0.00025	0.00049	0.00001	0.00008	0.00002	0.00002	0.00005	0.00001
Arsenic (As)-Total			0.005		0.0051	0.0016	0.0006	0.0006	0.0006	0.0003	0.004	0.0007	0.0016	0.0133	0.0002	0.0066	0.0133	0.0016	0.00004
Barium (Ba)-Total	0.01		0.0011		0.077	0.078	0.103	0.0006	0.013	0.104	0.112	0.001	0.103	0.085	0.134	0.00026	0.085	0.035	0.00006
Beryllium (Be)-Total	0.001 0.001	_	0.0011		0.000012			0.000019	0.000001		0.0000028	0.000001				0.0000143		0.000001	0.000002
Bismuth (Bi)-Total Boron (B)-Total		mg/L mg/L	0.2		0.00001 0.145	0.00001	0.00001	0.00001	0.00001	0.00001	0.00001	0.00001	0.0002	0.00001	0.00001	0.00001	0.00001	0.00001	0.00001
Cadmium (Cd)-Total	0.000017	mg/L			0.000004	0.000004	0.000006	0.000002	0.000019	0.000024	0.000003	0.000062	0.000027	0.000003	0.000007	0.000001	0.000004	0.000005	0.00001
Calcium (Ca)-Total		mg/L	0.0001		94.2	103	124	0.000002	68.1	126	106	81.1	103	83.3	97.1	0.000001	85.7	102	0.05
Cesium (Cs)-Total					0.000007	0.0000095	0.00016	0.000008	0.000098	0.00006	0.000014	0.000004	0.000025	0.0000095	0.000016	0.000009	0.000011	0.000103	0.000002
Chromium (Cr)-Total	0.001	mg/L	0.001		0.00004	0.0006	0.00004	0.0001	0.00004	0.00002	0.000014	0.0003	0.0001	0.0001	0.0002	0.0001	0.0001	0.00006	0.00004
Cobalt (Co)-Total	0.0005		0.0009		0.00007	0.0002	0.00027	0.00006	0.00216	0.00264	0.00007	0.00052	0.00127	0.00013	0.00011	0.00002	0.00013	0.00004	0.000005
Copper (Cu)-Total	0.001	-	0.005		0.0167	0.0136	0.0141	0.294	0.0041	0.002	0.0228	0.0957	0.0307	0.0091	0.0214	0.0006	0.0047	0.0176	0.00002
Iron (Fe)-Total		mg/L	0.3		3.83	0.733	0.021	0.061	0.304	1.78	1.9	0.388	1.22	1.2	0.618	0.031	1.22	0.01	0.002
Lead (Pb)-Total	0.00005				0.00048	0.00002	0.00015	0.00249	0.00024	0.00008	0.00124	0.00245	0.00043	0.00025	0.00004	0.00001	0.00026	0.00051	0.00001
Lithium (Li)-Total		mg/L			0.047	0.023	0.015	0.002	0.055	0.01	0.05		0.023	0.036	0.029	0.046	0.036	0.027	0.0004
Magnesium (Mg)-Total		mg/L			55.5	41	66.6	0.124	67.7	38.3	66.2		64.6	32.9	61.4	0.068	33.3	50.8	0.013
Manganese (Mn)-Total	0.001				0.16	0.146	0.0498	0.0012	0.871	0.404	0.405		0.177	0.418	0.0148	0.0018	0.407	0.0594	0.0002
Mercury (Hg)-Total	0.00003	mg/L	0.0002		0.000005	0.000005	0.000005	0.000005	0.000005	0.000005	0.000005	0.000005	0.000005	0.000005	0.000005	0.000005	0.000005	0.000005	0.000005
Molybdenum (Mo)-Total	0.001	mg/L	0.04		0.002	0.0026	0.0029	0.0039	0.0013	0.001	0.0054	0.0026	0.0054	0.004	0.0059	0.0022	0.0041	0.0037	0.000005
Nickel (Ni)-Total	0.002	mg/L	0.025		0.0013	0.0015	0.0047	0.00098	0.0005	0.0023	0.0051	0.0041	0.0065	0.0005	0.0013	0.0001	0.0005	0.0002	0.00002
Phosphorus (P)-Total	0.05	mg/L	0.03		0.045	0.02	0.005	0.03	0.005	0.015	0.025	0.065	0.01	0.025	0.01	0.015	0.025	0.005	0.01
Potassium (K)-Total		mg/L			4.74	2.64	3	0.99	6.01	3.27	5.68	3.79	1.3	4.49	4.17	0.35	4.46	3.85	0.01
Rubidium (Rb)-Total	0.0002				0.00141	0.00098	0.00114	0.00097	0.00207	0.00304	0.00142	0.00068	0.00143	0.00138	0.00431	0.00018	0.00137	0.00628	0.000006
Selenium (Se)-Total	0.00005		0.1		0.000155	0.00022	0.00241	0.00044	0.00002	0.000055	0.00004	0.00125	0.000395	0.00006	0.00313	0.00006	0.000035	0.00032	0.000025
Silicon (Si)-Total		mg/L			11.1	12.2	9.95	10.6	10.8	9.72	13.2		11.8	12	11.7	11.5	12.3	12.4	0.06
Silver (Ag)-Total	0.0001	mg/L	0.0001		0.000005	0.000003	0.000004	0.00005	0.000001	0.000001	0.000003	0.00001	0.00003	0.000001	0.000001	0.000001	0.000001	0.000001	0.000001
Sodium (Na)-Total		mg/L			24	11.8	31.9	274	67.7	16.4	15.5	34	6.45	20.1	9.63	215	20.7	42.1	0.07
Strontium (Sr)-Total	0.001	$\overline{}$			0.662	0.294	0.824	0.0011	0.341	0.246	0.552			0.58	0.169	0.00099	0.59	0.683	0.0003
Sulfur (S)-Total	0.5	mg/L			13	5.6	10.2	5	29	4.2	14.2	3.6	3	10.2	7	22.6	10.6	4.4	0.2

Table 1: Off Site Groundwater 2021 Water Chemistry Sample Results

Sample ID					OF02	OF03	OF04	OF06	OF07	OF08	OF09	OF10	OF11	OF12	OF13	OF14	OF100	OF32	OFFB
Date Sampled					10/26/2021	10/26/2021	10/26/2021	10/26/2021	10/26/2021	10/26/2021	10/26/2021	10/26/2021	10/27/2021	10/27/2021	10/27/2021	10/27/2021	10/27/2021	11/5/2021	10/27/2021
Time Sampled					11:10:00 AM	9:30:00 AM	10:40:00 AM	10:55:00 AM	10:20:00 AM	9:10:00 AM	1:00:00 PM	12:45:00 PM	1:05:00 PM	2:00:00 PM	1:30:00 PM	1:20:00 PM	12:00:00 PM	2:45:00 PM	2:00:00 PM
Date Received					29-Oct-2021	29-Oct-2021	29-Oct-2021	29-Oct-2021	29-Oct-2021	29-Oct-2021	29-Oct-2021	29-Oct-2021	29-Oct-2021	29-Oct-2021	29-Oct-2021	29-Oct-2021	29-Oct-2021	11-Nov-2021	29-Oct-2021
ALS Sample ID					L2656950-1	L2656950-2	L2656950-3	L2656950-4	L2656950-5	L2656950-6	L2656950-7	L2656950-8	L2656950-9	L2656950-10	L2656950-11	L2656950-12	L2656950-13	L2661665-1	L2656950-14
Parameter	Lowest Detection	Limite	nwoo	ODWS															
Parameter	Limit	Units	PWQO	ODWS															
Tellurium (Te)-Total	0.001	mg/L			0.00006	0.00004	0.00006	0.00002	0.00004	0.00002	0.00004	0.00002	0.00004	0.00004	0.00002	0.00002	0.00006	0.00006	0.00002
Thallium (TI)-Total	0.0003	mg/L	0.0003		0.000005	0.000005	0.000005	0.000005	0.000005	0.000005	0.000005	0.000005	0.00015	0.000005	0.000005	0.000005	0.000005	0.00002	0.000005
Thorium (Th)-Total	0.0001	mg/L			0.00001	0.00001	0.00001	0.00001	0.00001	0.00001	0.00001	0.00001	0.00005	0.00001	0.00001	0.00001	0.00001	0.00002	0.00001
Tin (Sn)-Total	0.001	mg/L			0.0004	0.00003	0.00005	0.0017	0.00003	0.00003	0.0002	0.0003	0.0001	0.00001	0.00001	0.00002	0.00004	0.00003	0.00005
Titanium (Ti)-Total	0.002	mg/L			0.0001	0.0003	0.00003	0.0008	0.00008	0.00002	0.0002	0.0004	0.0002	0.00006	0.0001	0.00006	0.00008	0.0002	0.00001
Tungsten (W)-Total	0.01	mg/L			0.00005	0.00002	0.00008	0.00001	0.00001	0.00002	0.00008	0.00001	0.00007	0.00006	0.00001	0.00008	0.00007	0.00009	0.00001
Uranium (U)-Total	0.005	mg/L	0.005		0.0032	0.0035	0.0021	0.0044	0.0045	0.001	0.0018	0.0015	0.0025	0.0135	0.003	0.0015	0.0136	0.0084	0.000006
Vanadium (V)-Total	0.001	mg/L	0.006		0.0002	0.0003	0.0004	0.0005	0.00005	0.0001	0.0001	0.0008	0.0003	0.0002	0.0004	0.0003	0.0003	0.0009	0.00005
Zinc (Zn)-Total	0.003	mg/L	0.02		0.007	0.0165	0.0075	0.0145	0.0035	0.0055	0.022	0.032	0.138	0.013	0.036	0.0085	0.0115		0.0005
Zirconium (Zr)-Total	0.001	mg/L	0.004		0.0002	0.0002	0.0003	0.0002	0.000036	0.00002	0.0002	0.0001	0.0005	0.00009	0.0001	0.00009	0.0001	0.0005	0.000004
Dissolved Metals	0.005	D		0.1	0.0003	0.0003	0.0004	0.0044	0.0003	0.0003	0.0003	0.0014	0.0003	0.0003	0.0003	0.001	0.0003	0.0010	0.0003
Aluminum (Al)-Dissolved		mg/L		0.1	0.0002	0.0002	0.0004	0.0044	0.0002	0.0002	0.0002	0.0014 0.00022	0.0002	0.0002	0.0002	0.001	0.0002	0.0018	0.0002
Antimony (Sb)-Dissolved	0.0006	mg/L		0.006	0.00003	0.00011	0.00031						0.00032					0.00005	0.00002
Arsenic (As)-Dissolved	0.001	mg/L		0.01	0.0008	0.0006 0.075	0.0007	0.0006	0.0005	0.0002	0.0012 0.102	0.0004 0.075	0.0005 0.094	0.0065	0.0001 0.133	0.007	0.0064	0.0016	0.000001
Barium (Ba)-Dissolved	0.01	mg/L		1	0.067	0.000002	0.000002	0.000002	0.000002	0.103	0.000002	0.000002	0.000002	0.000002	0.000002	0.00023	0.000002	0.000002	0.00001
Beryllium (Be)-Dissolved	0.001	mg/L			0.000002	0.000002	0.000002	0.000002	0.000002	0.000002	0.000002	0.000002	0.000002	0.000002	0.000002	0.000002	0.000002	0.000002	0.000004
Bismuth (Bi)-Dissolved Boron (B)-Dissolved		mg/L		-	0.000002	0.000002	0.000002	0.000002	0.00002	0.000002	0.000002	0.000002	0.000002	0.000002	0.00002	0.00002	0.000002	0.000002	0.000
Cadmium (Cd)-Dissolved	0.000017	mg/L mg/L		0.005	0.0000005	0.0000005	0.000001	0.0000005	0.000013	0.000018	0.0000005	0.000055	0.000015	0.000001	0.000008	0.0000005	0.000002	0.000005	0.0000005
Calcium (Ca)-Dissolved		mg/L		0.003	91.1	101	116	0.35	64.8	121	97.1	77.3	103	79.4	94.5		81.1	101	0.000
Cesium (Cs)-Dissolved	0.00001	mg/L			0.000005	0.000007	0.000141	0.000008	0.000098	0.000054	0.000013	0.000004	0.000004	0.000009	0.000017	0.000001	0.000008	0.000104	0.000002
Chromium (Cr)-Dissolved	0.001	mg/L		0.05	0.00001	0.000001	0.000141	0.00003	0.000038	0.000034	0.000013	0.000004	0.00001	0.00001	0.000017	0.00001	0.00001	0.000104	0.00002
Cobalt (Co)-Dissolved	0.0005	mg/L		0.03	0.00001	0.00014	0.00022	0.00005	0.00213	0.00257	0.00001	0.00032	0.00105	0.00012	0.00009	0.000008	0.0001	0.00003	0.000002
Copper (Cu)-Dissolved	0.001	mg/L		1	0.007	0.0106	0.0123	0.279	0.00213	0.0016	0.0008	0.0726	0.0159	0.0027	0.0138	0.0005	0.0034	0.0098	0.00002
Iron (Fe)-Dissolved	0.02	mg/L			0.002	0.004	0.001	0.011	0.0005	0.0005	0.001	0.005	0.002	0.001	0.0005	0.023	0.002	0.0005	0.0005
Lead (Pb)-Dissolved	0.00005	mg/L		0.01	0.00001	0.00001	0.00001	0.00138	0.00001	0.00001	0.00001	0.00002	0.00001	0.00001	0.00001	0.00001	0.00001	0.0001	0.00001
Lithium (Li)-Dissolved	$\overline{}$	mg/L		0.02	0.052	0.025	0.017	0.002	0.06	0.011	0.054	0.015	0.023	0.037	0.03		0.037	0.03	0.0002
Magnesium (Mg)-Dissolved	$\overline{}$	mg/L			51.8	37.9	62.7	0.117	64.3	35.4	62.2	34.3	59.2	29.9	54.3	0.05	29.9	52	0.0005
Manganese (Mn)-Dissolved	0.001	mg/L			0.164	0.122	0.0417	0.0005	0.907	0.435	0.397	0.0725	0.171	0.399	0.0129		0.39		0.00002
Mercury (Hg)-Dissolved	0.00003	mg/L		0.001	0.000005	0.000005	0.000005	0.000005	0.000005	0.000005	0.000005	0.000005	0.000005	0.000005	0.000005	0.000005	0.000005	0.000005	0.000005
Molybdenum (Mo)-Dissolved	0.001	mg/L			0.002	0.0027	0.0026	0.0038	0.0013	0.000994	0.0052	0.0027	0.0053	0.0041	0.0058	0.0023	0.0041	0.0036	0.000008
Nickel (Ni)-Dissolved	0.002	mg/L			0.0013	0.0012	0.0047	0.00098	0.0004	0.0023	0.0002	0.0041	0.0059	0.0005	0.0013	0.0001	0.0005	0.0004	0.00002
Phosphorus (P)-Dissolved	0.05	mg/L			0.005	0.005	0.005	0.03	0.005	0.005	0.005	0.03	0.005	0.005	0.005	0.005	0.005	0.005	0.005
Potassium (K)-Dissolved		mg/L			4.83	2.48	2.82		5.95	3.14		3.79		4.48					0.01
Rubidium (Rb)-Dissolved		mg/L			0.00148	0.00092	0.00116	0.00097	0.00216	0.00335	0.00149	0.00072	0.00154	0.00141	0.00454		0.00143	0.00631	0.000002
Selenium (Se)-Dissolved	0.00005			0.05	0.00012	0.000295	0.00308	0.000495	0.000015	0.00006	0.000035	0.00131	0.00024	0.000015	0.00361	0.00002	0.000015	0.00034	0.000005
Silicon (Si)-Dissolved	0.05	mg/L			10.7	11.9	9.75	10.4	10.5	9.42	12.7	11	11.6	11.8		11.3	11.9	12.1	0.05
Silver (Ag)-Dissolved	0.0001	mg/L			0.0000005	0.0000005	0.000001	0.00003	0.0000005	0.0000005	0.0000005	0.0000005	0.0000005	0.0000005	0.0000005	0.0000005	0.0000005	0.000001	0.000002
Sodium (Na)-Dissolved	0.1				24.1	11.7	30.7	277	68.6	16	15.9	34.3	6.37	20.1	9.4	206	20	41.9	0.05
Strontium (Sr)-Dissolved	0.001	mg/L			0.643	0.299	0.763	0.0012	0.327	0.248	0.522	0.159	0.244	0.578	0.165	0.001	0.579	0.667	0.0002
Sulfur (S)-Dissolved	0.5	mg/L			12.2	5	9.2	4.8	27.6	4.2	12.8	3.6	2.8	9.8	6.4	21.6	10	3.8	0.2
Tellurium (Te)-Dissolved	0.001	_			0.00002	0.00001	0.00001	0.00001	0.00001	0.00001	0.00001	0.00001	0.00001	0.00001	0.00001	0.00001	0.00001	0.00001	0.00001
Thallium (TI)-Dissolved	0.0003				0.000002	0.000002	0.000002	0.000002	0.000002	0.000002	0.000002	0.000004	0.000002	0.000002	0.000004	0.000002	0.000002	0.00002	0.00001
Thorium (Th)-Dissolved	0.0001	mg/L			0.00001	0.00001	0.00001	0.00001	0.00001	0.00001	0.00001	0.00001	0.00001	0.00001	0.00001	0.00001	0.00001	0.00004	0.00001
Tin (Sn)-Dissolved	0.001				0.000005	0.000005	0.000005	0.0005	0.000005	0.000005	0.000005	0.000005	0.000005	0.000005	0.000005	0.000005	0.000005	0.000005	0.000025
Titanium (Ti)-Dissolved	0.002	mg/L			0.00006	0.00002	0.00004	0.0003	0.00002	0.00002	0.00004	0.00002	0.00004	0.00004	0.00002	0.00002	0.00002	0.00002	0.00002
Tungsten (W)-Dissolved	0.01	mg/L			0.000044	0.000014	0.000064	0.000008	0.000008	0.000012	0.000068	0.000008	0.000004	0.000058	0.000002	0.000046	0.000064	0.000128	0.000002
Uranium (U)-Dissolved		mg/L		0.02	0.003	0.0037	0.0021	0.0043	0.0042	0.001	0.0018	0.0016	0.0026	0.0139	0.003	0.0015	0.0138	0.0088	0.000001
Vanadium (V)-Dissolved	0.001	mg/L			0.00002	0.0001	0.0003	0.0005	0.00002	0.00002	0.00002	0.0005	0.00008	0.00008	0.0002	0.00008	0.0001	0.0009	0.00002

Table 1: Off Site Groundwater 2021 Water Chemistry Sample Results

Sample ID					OF02	OF03	OF04	OF06	OF07	OF08	OF09	OF10	OF11	OF12	OF13	OF14	OF100	OF32	OFFB
Date Sampled					10/26/2021	10/26/2021	10/26/2021	10/26/2021	10/26/2021	10/26/2021	10/26/2021	10/26/2021	10/27/2021	10/27/2021	10/27/2021	10/27/2021	10/27/2021	11/5/2021	10/27/2021
Time Sampled					11:10:00 AM	9:30:00 AM	10:40:00 AM	10:55:00 AM	10:20:00 AM	9:10:00 AM	1:00:00 PM	12:45:00 PM	1:05:00 PM	2:00:00 PM	1:30:00 PM	1:20:00 PM	12:00:00 PM	2:45:00 PM	2:00:00 PM
Date Received					29-Oct-2021	11-Nov-2021	29-Oct-2021												
ALS Sample ID					L2656950-1	L2656950-2	L2656950-3	L2656950-4	L2656950-5	L2656950-6	L2656950-7	L2656950-8	L2656950-9	L2656950-10	L2656950-11	L2656950-12	L2656950-13	L2661665-1	L2656950-14
Parameter	Lowest Detection Limit	Units	PWQO	ODWS															
Zinc (Zn)-Dissolved	0.003	mg/L			0.0014	0.0152	0.0058	0.0198	0.0018	0.0082	0.0026	0.0294	0.101	0.0042	0.0302	0.0084	0.0054	0.004	0.0002
Zirconium (Zr)-Dissolved	0.001	mg/L	8		0.0001	0.0001	0.0003	0.0002	0.00003	0.00001	0.0001	0.00009	0.0002	0.000036	0.000048	0.00006	0.000042	0.0005	0.000006

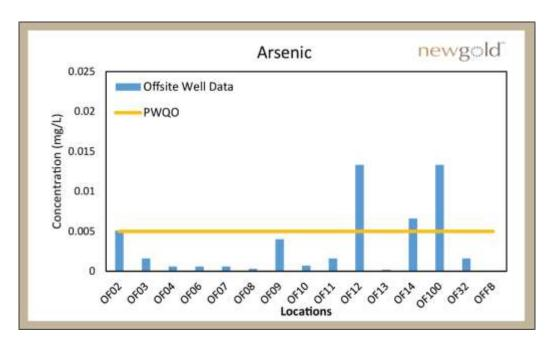


Figure 1: Arsenic Concentration in Offsite Wells

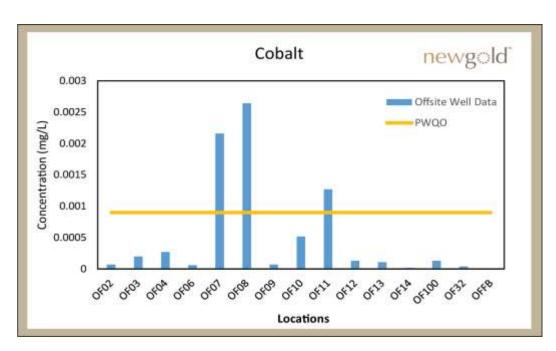
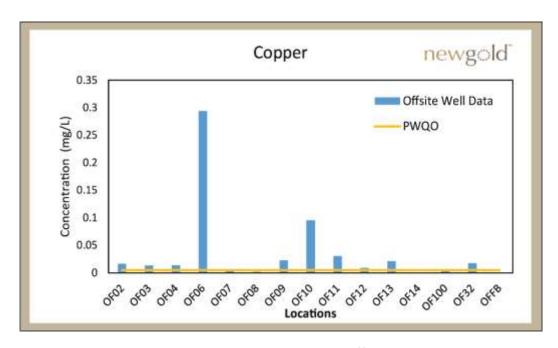
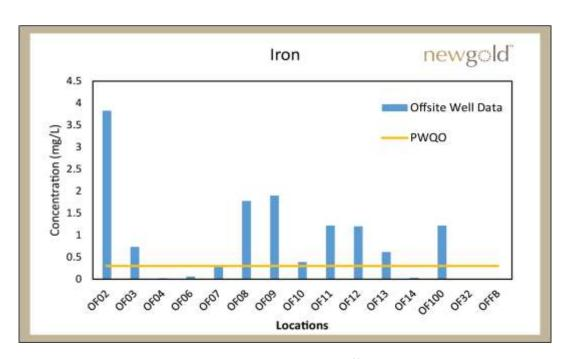


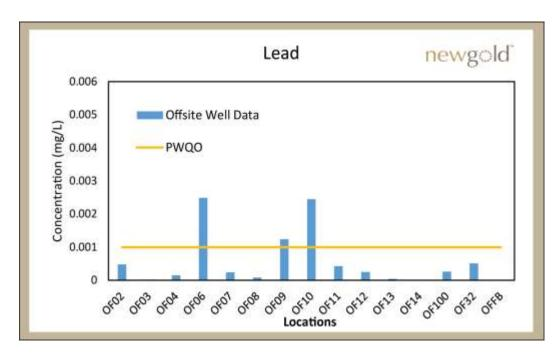
Figure 2: Cobalt Concentration in Offsite Wells



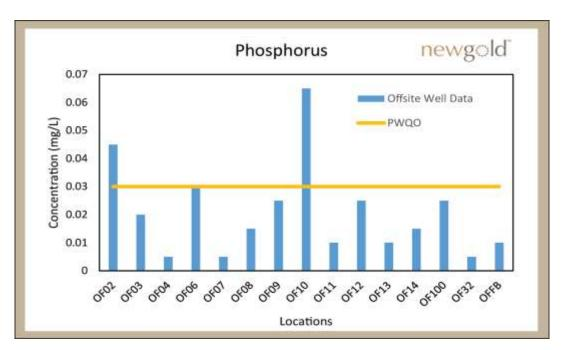
**Figure 3: Copper Concentration in Offsite Wells** 



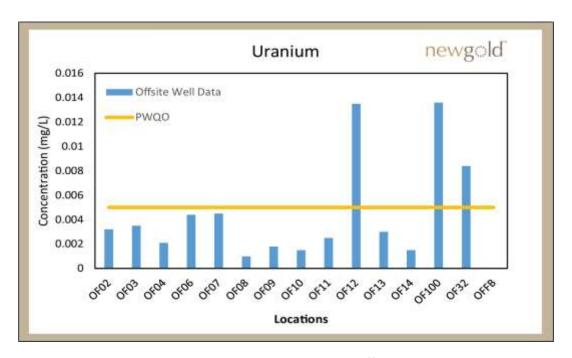
**Figure 4: Iron Concentration in Offsite Wells** 



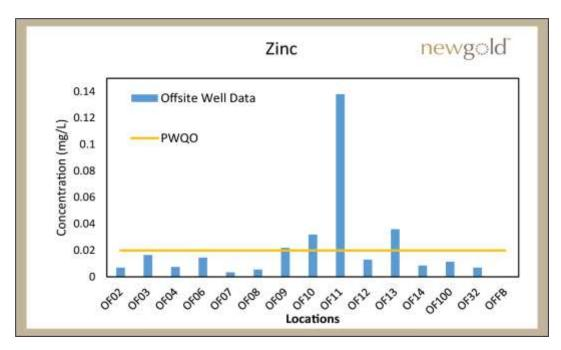
**Figure 5: Lead Concentration in Offsite Wells** 



**Figure 6: Phosphorus Concentration in Offsite Wells** 



**Figure 7: Uranium Concentration in Offsite Wells** 



**Figure 8: Zinc Concentration in Offsite Wells** 

Table 2a: Off Site Groundwater Water Chemistry Sample Results Summary by Well (OF01 to OF07)

Table 2a. On Site did		Alkalinity,	i		·			Cyanide,	Hardness					Total	Aluminum		Antimony				Barium
Client Sample ID	Date Sampled	Total (as	Ammonia, Total (as N)	Chloride (CI)	Conductivity (EC)	Cyanide, Free	Cyanide, Total	Weak Acid	(as	(as N)	Nitrite (as N)	pН	Sulfate (SO4)	Dissolved	(AI)-	Aluminum (AI)-Total	(Sb)-	(Sb)-Total	Arsenic (As)- Dissolved	Arsenic (As)-Total	(Ba)-
		CaCO3)	Total (as N)	1 1	` '	riee		Dissolved	CaCO3)	(as N)			(304)	Solids	Dissolved	` '	Dissolved	(SD)-10tal			Dissolved
Unit		mg/L	mg/L	mg/L	uS/cm	mg/L	mg/L	mg/L	mg/L	mg/L	mg/L	pН	mg/L	mg/L	mg/L	mg/L	mg/L	mg/L	mg/L	mg/L	mg/L
	PWQO					0.00	0.0050			40	4.00	6.5-8.5			0.400	0.0750	0.000	0.020	0.04	0.005	4.00
	ODWG					0.20	0.20			10	1.00	6.5-8.5			0.100		0.006		0.01		1.00
OF01(-01)	11-Oct-2017	506	0.658	9.37	958	0.0001	0.0002	0.0001	476	0.005		7.87	70.4	555	0.001	0.0010	0.00001	0.00001	0.0188	0.0192	0.050
OF01(-01)	26-Sep-2018	476	0.022	9.43	1060	0.0002	0.0002	0.0001	11.6	0.015	0.002	7.94	72.1	666	0.0018	0.0012	0.00064	0.00078	0.0107	0.0099	0.004
OF01-01	3-Oct-2019	473	0.496	8.18	950	0.0001	0.0006	0.0001	478	0.001	0.002	7.66	62.6	552	0.0006	0.0002	0.00001	0.00002	0.0186	0.0182	0.051
OF01-01	3-Nov-2020	491	0.474	10.2	962	0.0003	0.0002	0.0001	457	0.014	0.001	8.03	79.3	572	0.0008	0.0014	0.000005	0.000005	0.0186	0.0189	0.051
OF01-01	Average	487	0.413	9.30	983	0.0002	0.0003	0.0001	356	0.009	0.002	7.88	71.1	586	0.0011	0.0010	0.00017	0.00020	0.0167	0.0166	0.039
OF01-2	3-Oct-2019	470	0.482	9.79	921	0.0001	0.0002	0.0001	451	0.001	0.001	7.60	47.9	526	0.0004	0.001	0.00001	0.00002	0.0211	0.0217	0.088
OF01-2	3-Nov-2020	476	0.4	12.9	922	0.0003	0.0002	0.0001	439	0.02	0.001	8.1	60.4	546	0.0002	0.0006	0.000005	0.000005	0.0186	0.0233	0.087
OF01-02	Average	473	0.441	11.35	922	0.0002	0.0002	0.0001	445	0.011	0.0010	7.85	54.2	536	0.0003	0.00080	0.00001	0.00001	0.0199	0.0225	0.088
OF01-3	3-Oct-2019	470	0.482	9.79	921	0.0001	0.0002	0.0001	451	0.001	0.001	7.60	47.9	526	0.0004	0.001	0.00001	0.00002	0.0211	0.0217	0.088
OF01-3	3-Nov-2020	553	0.128	1.14	936	0.0003	0.0002	0.0001	498	0.02	0.001	8.02	18	530	0.0004	0.0234	0.000005	0.00002	0.0108	0.0117	0.105
OF01-03	Average	512	0.305	5.47	929	0.0002	0.0002	0.0001	475	0.011	0.0010	7.81	33.0	528	0.0004	0.01220	0.00001	0.00002	0.0160	0.0167	0.097
OFOO	11 Oct 2017	E00	0.674	2 77	005	0.0004		0.0004	474	0.005			25.7	E05	0.004	0.0045	0.00004	0.00000	0.00400	0.0050	0.074
OF02 OF02	11-Oct-2017 25-Sep-2018	526 481	0.674 0.762	3.77 4.27	905 909	0.0001	0.0002	0.0001 0.0001	474 450	0.005	0.004	8.10 7.62	35.7 39.3	525 524	0.001 0.0006	0.0015	0.00001	0.00002	0.00490 0.0076	0.0052 0.0072	0.071 0.067
OF02	4-Oct-2019	537	0.090	3.65	917	0.0002	0.0002	0.0001	498	0.024	0.009	8.05	18.1	498	0.000	0.0005	0.00003	0.00012	0.0076	0.0072	0.007
OF02	28-Oct-2020	490	0.728	4.66	894	0.0003	0.0002	0.0001	444	0.016	0.001	8.01	40.4	542	0.0002	0.0034	0.000005	0.00002	0.0073	0.0077	0.068
OF02	26-Oct-2021	517	0.372	4.91	908	0.0004	0.0002	0.0001	441	0.002	0.001	7.92	34.1	504	0.0002	0.0012	0.00003	0.00005	0.0008	0.0051	0.067
OF02	Average	510	0.525	4.25	907	0.0002	0.0003	0.0001	461	0.013	0.004	7.94	33.5	519	0.0006	0.0024	0.00004	0.00005	0.0043	0.0054	0.069
OF03	11-Oct-2017	460	0.256	7.67	796	0.0002	0.0002	0.0001	424	0.005		7.85	17.3	455	0.001	0.0020	0.00005	0.00006	0.00190	0.0024	0.077
OF03	27-Sep-2018	318	0.086	18.9	615	0.0003	0.0002	0.0001	320	0.045	0.003	7.78	6.12	346	0.0014	0.0362	0.0002	0.00026	0.0007	0.0014	0.054
OF03	3-Oct-2019	464	0.06	7.63	832	0.0001	0.0006	0.0002	445	0.049	0.001	7.43	14.3	470	0.002	0.0074	0.00011	0.0001	0.0009	0.0019	0.075
OF03	29-Oct-2020	480	0.056	11.3	860	0.0003	0.0002	0.0001	447	0.082	0.0002	7.99	18.1	506	0.0004	0.001	0.00003	0.00003	0.0009	0.0022	0.071
OF03	26-Oct-2021	469	0.094	11	835	0.0003	0.0004	0.0001	409	0.042	0.001	7.59	16.7	458	0.0002	0.0052	0.00011	0.0001	0.0006	0.0016	0.075
OF03	Average	438	0.110	11.30	788	0.0002	0.0003	0.0001	409	0.045	0.001	7.73	14.5	447	0.0010	0.0104	0.00010	0.00011	0.0010	0.0019	0.070
OF04	11-Oct-2017	541	0.054	103	1270	0.0001	0.0002	0.0001	612	0.760		7.42	36.6	825	0.001	0.0015	0.00043	0.00049	0.00070	0.0009	0.116
OF04	26-Sep-2018	521	0.234	107	1310	0.0001	0.0002	0.0001	617	0.65	0.004	7.80	37.7	754	0.0014	0.0002	0.00038	0.00042	0.0007	0.0007	0.12
OF04	3-Oct-2019	515	0.06	55.9	1100	0.0004	0.001	0.0009	530	0.515	0.003	7.46	19.9	602	0.001	0.001	0.00072	0.0007	0.001	0.0024	0.086
OF04	28-Oct-2020	549	0.096	101	1260	0.0004	0.0002	0.0001	594	0.774	0.001	7.91	29.2	748	0.001	0.0034	0.00042	0.00041	0.0007	0.00098	0.11
OF04 OF04	26-Oct-2021	557 <b>537</b>	0.05	71.9	1160	0.0002	0.0002	0.0001	548	1.320	0.002	7.67 <b>7.65</b>	24.2	648 <b>715</b>	0.0004	0.0002	0.00031	0.00035	0.0007	0.0006	0.099
OF04	Average	537	0.099	87.76	1220	0.0002	0.0004	0.0003	580	0.804	0.002	7.65	29.5	/15	0.0010	0.0013	0.00045	0.00047	0.0008	0.0011	0.106
OF05	12-Oct-2017	498	0.086	5.74	865	0.0002	0.0002	0.0001	484	0.005		7.65	23.4	490	0.0030	0.0010	0.00001	0.00003	0.00190	0.0019	0.096
OF05	27-Sep-2018	466	0.098	3.62	883	0.0003	0.0002	0.0001	479	0.015	0.003	7.70	22.9	492	0.0008	0.0012	0.00002	0.00006	0.0027	0.0023	0.092
OF05	3-Oct-2019	484	0.064	4.03	862	0.0006	0.001	0.0005	467	0.001	0.004	7.38	21.7	474	0.0002	0.0032	0.00009	0.00002	0.001	0.002	0.087
OF05 OF05	28-Oct-2020 Average	488 <b>484</b>	0.082 0.083	4.21 4.40	860 868	0.0002 0.0003	0.0002 0.0004	0.0001 0.0002	449 470	0.013	0.000 0.002	7.93 <b>7.67</b>	24 23.0	498 <b>489</b>	0.0002 0.0011	0.0016 0.0018	0.00005 0.00004	0.00003	0.0019 0.0019	0.0022 0.0021	0.093 0.092
											U.UUZ										
OF06	12-Oct-2017	598	0.116	3.47	977	0.0001	0.0002	0.0001	549	0.155		7.33	19.0	565	0.0020	0.0020	0.00007	0.0001	0.00098	0.0009	0.085
OF06	2018	202	0.040	04.4	1000	0.0004	0.0000	0.0004	4.40	1 010	0.000	7.20	0.0	604	0.0000	0.0000	0.00040	0.0000	0.0007	0.0007	0.0000
OF06 OF06	3-Oct-2019 28-Oct-2020	383 590	0.012 0.048	84.1 13.7	1000 1100	0.0001	0.0002	0.0001 0.0001	1.48 3.26	1.810 0.079	0.009	7.39 8.04	9.0 15.9	604 694	0.0060 0.0010	0.0096 0.0076	0.00019 0.00004	0.0002	0.0007 0.0007	0.0007 0.0008	0.0006 0.0007
OF06	26-Oct-2021	503	0.048	75.6	1120	0.0001	0.0002	0.0001	1.37	0.079	0.004	7.7	13.4	648	0.0010	0.0076	0.00004	0.00007	0.0007	0.0006	0.0007
OF06	Average	519	0.045	44.2	1049	0.0001	0.0002	0.0001	138.8	0.555	0.005	7.6	14.3	628	0.0034	0.0094	0.00009	0.0001	0.0007	0.0008	0.0217
OF07	12-Oct-2017	552	0.332	8.74	1040	0.0001	0.0002	0.0001	549	0.005	0.000	7.32	77.0	630	0.001	0.0010	0.00001	0.00002	0.00060	0.0005	0.022
OF07 OF07	19-Oct-2018 2-Oct-2019	523 533	0.282 0.036	8.36 8.73	1060 1110	0.0001	0.0002	0.0002 0.001	594 528	0.01	0.008	7.36 7.59	76.7 72.3	600 682	0.0006 0.0080	0.0016 0.017	0.000005 0.00002	0.00002	0.0005 0.0004	0.0005 0.0005	0.024 0.00038
OF07	29-Oct-2020	514	0.030	9.27	992	0.0000	0.0006	0.0002	540	0.019	0.002	8.01	77.3	618	0.0004	0.0022	0.00002	0.00002	0.0004	0.0003	0.0038
OF07	26-Oct-2021	548	0.282	9.05	1030	0.0001	0.0002	0.0001	427	0.038	0.001	7.87	78.5	554	0.0002	0.003	0.000005	0.00002	0.0005	0.0006	0.012
OF07	Average	534	0.226	8.83	1046	0.0002	0.000	0.000	528	0.015	0.003	7.63	76.4	617	0.002	0.005	0.000010	0.000018	0.0005	0.001	0.016

able 2a: Off Site Groundwater Water Chemistry Sample Results Summary by Well (OF01 to OF07)

Client Sample ID	Date Sampled	Barium (Ba)- Total	Beryllium (Be)-	Beryllium (Be)-Total	Bismuth (Bi) Dissolved	Bismuth (Bi)	Boron (B)- Dissolved	Boron (B)- Total	Cadmium (Cd)-	Cadmium (Cd)-Total	Calcium (Ca)-	Calcium (Ca)-Total	Cesium (Cs)- Dissolved	Cesium (Cs)- Total	Chromium (Cr)-	Chromium (Cr)-Total	Cobalt (Co)- Dissolved	Cobalt (Co)-Total	Copper (Cu)-
Linis		ma/l	Dissolved	` '		m a/l	ma/l	may!	Dissolved	` '	Dissolved		pp. gr/l	ma/l	Dissolved	` ′			Dissolve
Unit	PWQO	mg/L	mg/L	mg/L 0.0011	mg/L	mg/L	mg/L	mg/L 0.20	mg/L	mg/L 0.0001	mg/L	mg/L	mg/L	mg/L	mg/L	mg/L 0.0010	mg/L	mg/L 0.0009	mg/L
	ODWG			0.0011			5.00	0.20	0.0050	0.0001					0.050	0.0010		0.0003	1.00
OF01(-01)	11-Oct-2017	0.052	0.00001	0.00001	0.00002	0.00002	0.171	0.202	0.000005	0.000005	113	111			0.0001	0.0001	0.00007	0.00007	0.0001
OF01(-01)	26-Sep-2018	0.004	0.000002 0.000002	0.000001 0.000001	0.000002	0.000004 0.000002	0.213 0.142	0.187	0.000103 0.0000005	0.000122	3.88	3.92 111	0.000002	0.000002	0.0001 0.00002	0.00008	0.00002 0.00007	0.00002	0.0289
OF01-01 OF01-01	3-Oct-2019 3-Nov-2020	0.05 0.053	0.000002	0.000001	0.000002	0.000002	0.142	0.165 0.17	0.0000003	0.000001	113 107	110	0.000018 0.000021	0.000015 0.00002	0.00002	0.0002	0.00007	0.00007	0.0006
OF01-01	Average	0.040	0.000002	0.000003	0.000007	0.000009	0.173	0.181	0.0000028	0.000032	84	84	0.000021	0.000012	0.00006	0.00012	0.00006	0.00006	0.0075
OF01-2	3-Oct-2019	0.087	0.000002	0.000001	0.000002	0.000002	0.136	0.154	0.0000005	0.000001	109	109	0.000016	0.000015	0.0001	0.0006	0.00004	0.00004	0.0001
OF01-2	3-Nov-2020	0.092	0.000002	0.0000078	0.000002	0.00001	0.161	0.163	0.0000005	0.000002	103	107	0.000015	0.000016	0.00003	0.00008	0.00004	0.00005	0.0011
OF01-02	Average	0.089500	0.000002	0.000004	0.000002	0.000006	0.149	0.159	0.000001	0.000002	106	108	0.000016	0.00002	0.00007	0.00034	0.00004	0.00005	0.0006
OF01-3	3-Oct-2019	0.087	0.000002	0.000001	0.000002	0.000002	0.136	0.154	0.0000005	0.000001	109	109	0.000016	0.000015	0.0001	0.0006	0.00004	0.00004	0.0001
OF01-3	3-Nov-2020	0.112	0.000002	0.000003	0.000002	0.00001	0.055	0.042	0.000002	0.000004	99.2	100	0.000008	0.000014	0.00007	0.0004	0.00005	0.00008	0.00006
OF01-03	Average	0.099500	0.000002	0.000002	0.000002	0.000006	0.096	0.098	0.000001	0.000003	104	105	0.000012	0.00001	0.00009	0.00050	0.00005	0.00006	0.0001
OF02	11-Oct-2017	0.070	0.00001	0.00001	0.00002	0.00002	0.192	0.210	0.000005	0.000005	98.9	97.3			0.0003	0.0006	0.00004	0.00004	0.0001
OF02	25-Sep-2018	0.068	0.000002	0.000002	0.000002	0.00003	0.174	0.159	0.0000005	0.000002	101	101	0.000004	0.000007	0.00002	0.00006	0.00003	0.00003	0.00002
OF02	4-Oct-2019	0.077	0.000002	0.000001	0.000002	0.000002	0.113	0.127	0.000004	0.000004	92.3	91.4	0.000009	0.00001	0.00006	0.0001	0.00011	0.00012	0.005
OF02	28-Oct-2020	0.072	0.000002	0.0000001	0.000002	0.00001	0.173	0.162	0.000002	0.000004	97.8	101.0	0.000006	0.000006	0.00004	0.0001	0.00004	0.00005	0.0004
OF02	26-Oct-2021	0.077	0.000002	0.000012	0.000002	0.00001	0.136	0.145	0.0000005	0.000004	91.1	94.2	0.000005	0.000007	0.00001	0.00004	0.00006	0.00007	0.007
OF02	Average	0.073	0.000004	0.000005	0.000006	0.000014	0.158	0.161	0.000002	0.000004	96.22	96.98	0.000006	0.000008	0.0001	0.0002	0.00006	0.00006	0.003
OF03	11-Oct-2017	0.081	0.00001	0.00001	0.00002	0.00002	0.049	0.047	0.000005	0.000005	102	102			0.0001	0.0001	0.00024	0.00024	0.0063
OF03	27-Sep-2018	0.053	0.000002	0.000001	0.000002	0.000002	0.033	0.030	0.000002	0.000007	75.2	74.7	0.000002	0.000005	0.0001	0.0002	0.00009	0.00014	0.0191
OF03	3-Oct-2019	0.076	0.000002	0.000001	0.000002	0.000002	0.034	0.038	0.000004	0.000001	107	105	0.000005	0.000007	0.00006	0.0002	0.00011	0.00012	0.037
OF03	29-Oct-2020	0.071	0.000002	0.0000001	0.000002	0.00001	0.042	0.041	0.0000005	0.000001	106	108	0.000006	0.000006	0.00003	0.0001	0.00018	0.00021	0.0007
OF03 OF03	26-Oct-2021	0.078 <b>0.072</b>	0.000002 0.000004	0.0000049 0.000003	0.000002	0.00001 0.000009	0.034 0.038	0.034 0.038	0.0000005 0.000002	0.000004 0.000004	101 98.24	103 <b>98.54</b>	0.000007 0.000005	0.0000095 0.000007	0.00001 0.0001	0.0006 0.0002	0.00014 0.00015	0.00020 0.00018	0.0106 0.015
OF03	Average	0.072	0.00004	0.000003	0.000006	0.000003	0.030	0.036	0.000002	0.000004	30.24	30.54	0.000005	0.000007	0.0001	0.0002	0.00015	0.00018	0.015
OF04	11-Oct-2017	0.120	0.00001	0.00001	0.00002	0.00002	0.167	0.197	0.000005	0.000010	131	136			0.0001	0.0002	0.00036	0.00044	0.0257
OF04	26-Sep-2018	0.118	0.000002	0.000001	0.000006	0.000002	0.162	0.151	0.000006	0.000008	129	133	0.000156	0.000166	0.0001	0.0002	0.00033	0.00037	0.0446
OF04	3-Oct-2019	0.088	0.000002	0.000001	0.000004	0.000002	0.12	0.14	0.000006	0.000011	112	116	0.000157	0.000155	0.0001	0.0002	0.00014	0.00035	0.0325
OF04 OF04	28-Oct-2020 26-Oct-2021	0.11 0.103	0.000002 0.000002	0.0000001 0.0000069	0.000002	0.00001 0.00001	0.139 0.097	0.141 0.112	0.000004 0.000001	0.000008	124 116	127 124	0.00022 0.000141	0.000223 0.00016	0.00004 0.00001	0.0001 0.00004	0.00025 0.00022	0.00028	0.0273 0.0123
OF04	Average	0.108	0.000002	0.000004	0.000007	0.000009	0.137	0.112	0.000004	0.000009	122.40	127.20	0.000141	0.00016	0.0001	0.0001	0.00022	0.00027	0.0123
													0.000100	0.000110					
OF05	12-Oct-2017	0.098	0.00001	0.00001	0.00002	0.00002	0.046	0.056	0.000005	0.000005	111	108	0.000015	0.00000	0.0001	0.0002	0.00047	0.00049	0.0003
OF05 OF05	27-Sep-2018 3-Oct-2019	0.095 0.086	0.000002 0.000002	0.000001 0.000001	0.000002	0.00002	0.049 0.036	0.043 0.044	0.000005 0.000003	0.000008	107	109	0.000019	0.00002 0.000017	0.0001 0.00004	0.0003	0.00049	0.00052	0.0117
OF05	28-Oct-2019	0.086	0.000002	0.000001	0.000006	0.000002 0.00001	0.036	0.044	0.000003	0.000005 0.000006	109 102	104 104	0.000021	0.000017	0.00004	0.00006	0.00043	0.00047 0.0005	0.0057
OF05	Average	0.094	0.000002	0.000003	0.000009	0.000013	0.043	0.043	0.000005	0.000006	107.25	106.25	0.000023	0.000020	0.0001	0.0001	0.00047	0.00050	0.0040
OF06	12-Oct-2017	0.087	0.00001	0.00001	0.00002	0.00002	0.055	0.069	0.000010	0.000010	114	117			0.0001	0.0001	0.00003	0.00003	0.350
OF06 OF06	2018 3-Oct-2019	0.00044	0.000002	0.000001	0.000008	0.00005	0.032	0.037	0.000003	0.000005	0.44	0.43	0.000003	0.000003	0.0001	0.0002	0.00008	0.00008	0.309
OF06	28-Oct-2019	0.00044	0.000002	0.000001	0.000000	0.00003	0.052	0.037	0.000003	0.000005	0.44	0.43	0.000006	0.000007	0.00007	0.0002	0.00004	0.00005	0.309
OF06	26-Oct-2021	0.0006	0.000002	0.0000019	0.000002	0.00001	0.044	0.048	0.000001	0.000002	0.35	0.38	0.000008	0.000008	0.00003	0.0001	0.00005	0.00006	0.279
OF06	Average	0.0222	0.000004	0.000003	0.00001	0.00003	0.047	0.050	0.000004	0.000006	28.91	29.66	0.000006	0.000006	0.00008	0.0002	0.00005	0.00006	0.267
0507		0.000																	
OF07 OF07	12-Oct-2017	0.022 0.023	0.00001 0.000002	0.00001 0.000001	0.00002	0.00002 0.000002	0.072 0.085	0.080	0.000035 0.000045	0.000035 0.000046	124 131	128 133	0.000056	0.000057	0.0001 0.00002	0.0001	0.00199 0.00219	0.00206 0.00232	0.0010
OF07	19-Oct-2018 2-Oct-2019	0.003	0.000002	0.000001	0.000002	0.000002	0.066	0.079	0.0000045	0.000046	1.66	1.66	0.000056	0.0000057	0.00002	0.00006	0.00219	0.00232	0.0035
OF07	29-Oct-2020	0.00049	0.000002	0.0000001	0.000002	0.000002	0.079	0.073	0.0000054	0.000045	110	121	0.00001	0.000087	0.00002	0.0000	0.0004	0.00007	0.0044
OF07	26-Oct-2021	0.013	0.000002	0.0000001	0.000002	0.00001	0.075	0.079	0.000013	0.000019	64.8	68.1	0.000098	0.000098	0.00001	0.00004	0.00213	0.00216	0.0028
0.0.								0.070	0.000010	0.000013	04.0	00.1	0.000000	0.000000	0.0000	0.00004	0.00210	0.00210	

Table 2a: Off Site Groundwater Water Chemistry Sample Results Summary by Well (OF01 to OF07)

Client Sample ID		Copper (Cu)-Total	Iron (Fe)- Dissolved	Iron (Fe)- Total	Lead (Pb)- Dissolved	Lead (Pb)- Total	Lithium (Li)- Dissolved	Lithium (Li)- Total	Magnesium (Mg)- Dissolved	Magnesiu m (Mg)- Total	Manganese (Mn)- Dissolved	Manganese (Mn)-Total	Mercury (Hg)- Dissolved	Mercury (Hg)-Total	Molybdenum (Mo)- Dissolved	Molybdenum (Mo)-Total	Nickel (Ni)- Dissolved	Nickel (Ni)- Total	Phosphorus (P)-Dissolved
Unit		mg/L	mg/L	mg/L	mg/L	mg/L	mg/L	mg/L	mg/L	mg/L	mg/L	mg/L	mg/L	mg/L	mg/L	mg/L	mg/L	mg/L	mg/L
	PWQO	0.0050		0.30		0.0010								0.00020		0.040		0.025	
	ODWG				0.010								0.0010						
OF01(-01)	11-Oct-2017	0.0001	1.54	1.79	0.00001	0.00001	0.051	0.059	47.2	46.9	0.337	0.357	0.000002	0.000002	0.0029	0.0032	0.0002	0.0003	i i
OF01(-01)	26-Sep-2018	0.0441	0.047	0.065	0.0314	0.0365	0.015	0.015	0.5	0.4	0.0116	0.0115	0.000001	0.000001	0.0031	0.0028	0.0005	0.0005	
OF01-01	3-Oct-2019	0.00002	1.62	1.64	0.000005	0.000005	0.053	0.05	47.3	47	0.341	0.324	0.000005	0.000005	0.0028	0.0031	0.0002	0.0002	0.004
OF01-01	3-Nov-2020	0.00002	1.57	1.64	0.00001	0.00001	0.05	0.053	46.2	48.7	0.335	0.347	0.000005	0.000005	0.0033	0.0034	0.0003	0.0002	0.005
OF01-01	Average	0.0111	1.19	1.28	0.00786	0.0091	0.042	0.044	35.3	35.8	0.256	0.260	0.000003	0.000003	0.0030	0.0031	0.0003	0.0003	0.0045
OF01-2	3-Oct-2019	0.0011	1.51	1.54	0.000005	0.000005	0.045	0.045	43.8	42.3	0.366	0.351	0.000005	0.000005	0.0027	0.0028	0.0002	0.0003	0.014
OF01-2	3-Nov-2020	0.0021	2.06	2.51	0.00001	0.00003	0.044	0.046	43.9	44.5	0.376	0.39	0.000005	0.000005	0.0028	0.003	0.0004	0.0002	0.01
OF01-02	Average	0.002	1.79	2.03	0.00001	0.00002	0.045	0.05	43.9	43.4	0.37	0.37	0.000005	0.000005	0.0028	0.0029	0.0003	0.0003	0.0120
0501.0	0.0.1.0010	0.0044	4.54	4.54			2 2 4 5	2215	40.0	40.0	2.222	0.054	0.000005	0.000005	0.0007	2 2222			2244
OF01-3	3-Oct-2019	0.0011	1.51	1.54	0.000005	0.000005	0.045	0.045	43.8	42.3	0.366	0.351	0.000005	0.000005	0.0027	0.0028	0.0002	0.0003	0.014
OF01-3 OF01-03	3-Nov-2020	0.0012 0.001	3.03 2.27	3.79 2.67	0.00001 0.00001	0.00005 0.00003	0.038 0.042	0.038 0.04	60.9 <b>52.4</b>	61.6 <b>52.0</b>	0.365 <b>0.37</b>	0.377 <b>0.36</b>	0.000005 0.000005	0.000005 0.000005	0.0033 0.0030	0.0035 0.0032	0.0002 0.0002	0.0004 0.0004	0.035 0.0245
OF01-03	Average	0.001	2.21	2.01	0.00001	0.00003	0.042	0.04	52.4	52.0	0.37	0.36	0.000005	0.000005	0.0030	0.0032	0.0002	0.0004	0.0245
OF02	11-Oct-2017	0.0035	2.81	3,35	0.00001	0.00001	0.051	0.053	55.1	51.4	0.193	0.192	0.000002	0.000002	0.0023	0.0023	0.0004	0.0004	Î
OF02	25-Sep-2018	0.0047	4.27	4.37	0.000005	0.00020	0.036	0.041	48.2	47.2	0.231	0.224	0.000001	0.000001	0.0018	0.0017	0.0002	0.0002	1
OF02	4-Oct-2019	0.01	0.303	1.17	0.000005	0.000105	0.049	0.048	64.9	62.9	0.0892	0.0842	0.000005	0.000005	0.0024	0.0027	0.0014	0.0015	0.002
OF02	28-Oct-2020	0.0086	3.7	4	0.00001	0.00011	0.038	0.041	48.6	49.5	0.219	0.223	0.000005	0.000005	0.0019	0.002	0.0002	0.0003	0.035
OF02 OF02	26-Oct-2021	0.0167	0.002 2.22	3.83	0.00001 0.00001	0.00048 0.00018	0.052 0.045	0.047 0.046	51.8 <b>53.7</b>	55.5 <b>53.3</b>	0.164 <b>0.179</b>	0.16 <b>0.177</b>	0.000005 0.000004	0.000005 0.000004	0.0020 0.0021	0.002 0.0021	0.0013 0.0007	0.0013 0.0007	0.005 0.014
OF02	Average	0.0007	2.22	3.34	0.00001	0.00018	0.045	0.046	53.7	55.5	0.179	0.177	0.00004	0.00004	0.0021	0.0021	0.0007	0.0007	0.014
OF03	11-Oct-2017	0.0212	2.04	2.72	0.00001	0.00006	0.025	0.024	40.9	39.2	0.349	0.350	0.000002	0.000002	0.0022	0.0024	0.0008	0.0008	
OF03	27-Sep-2018	0,0565	0.363	0.93	0.00001	0.00010	0.017	0.016	32.0	31.4	0.0583	0.0639	0.000001	0.000002	0.0038	0.0035	0.0016	0.0019	
OF03	3-Oct-2019	0.0426	0.459	1.06	0.000005	0.00003	0.026	0.025	43.1	42.2	0.105	0.102	0.000005	0.000005	0.002	0.0021	0.0012	0.001	0.002
OF03	29-Oct-2020	0.0034	1.37	1.26	0.00001	0.00002	0.026	0.028	44.3	45.6	0.231	0.238	0.000005	0.000005	0.0025	0.0026	0.0008	0.0008	0.005
OF03 OF03	26-Oct-2021	0.0136	0.004 0.85	0.733	0.00001 0.00001	0.00002 0.00005	0.025 0.024	0.023 0.023	37.9 <b>39.6</b>	41 39.9	0.122 0.173	0.146 <b>0.180</b>	0.000005 0.000004	0.000005 0.000004	0.0027 0.0026	0.0026 0.0026	0.0012 0.0011	0.0015 0.0012	0.005 0.004
OFUS	Average	0.0275	0.00	1.04	0.00001	0.00005	0.024	0.023	33.6	33.3	0.173	0.100	0.000004	0.000004	0.0026	0.0026	0.0011	0.0012	0.004
OF04	11-Oct-2017	0.0297	0.020	0.080	0.0002	0.0004	0.013	0.016	69.3	69.4	0.0451	0.0619	0.000002	0.000002	0.0034	0.0039	0.0052	0.0058	
OF04	26-Sep-2018	0.0448	0.024	0.037	0.00096	0.0011	0.013	0.015	71.7	71.1	0.046	0.0477	0.000001	0.000001	0.0035	0.0035	0.0055	0.0059	
OF04	3-Oct-2019	0.0453	0.005	0.304	0.000175	0.00079	0.013	0.013	60.6	60.5	0.0288	0.0693	0.000005	0.000005	0.0028	0.0027	0.0046	0.0059	0.002
OF04 OF04	28-Oct-2020	0.0314	0.04 0.001	0.121	0.00016 0.00001	0.00077	0.014 0.017	0.015 0.015	69 62.7	69.8 66.6	0.0586 0.0417	0.0664 0.0498	0.000005	0.000005	0.003 0.0026	0.0031 0.0029	0.0039 0.0047	0.0043 0.0047	0.005 0.005
OF04	26-Oct-2021 Average	0.0331	0.001	0.021 0.11	0.00030	0.00015 0.00064	0.017	0.015	66.7	67.5	0.0417	0.0490	0.000003	0.000003	0.0026	0.0029	0.0047	0.0047	0.005
OF04	Average	0.0331	0.02	0.11	0.00030	0.00064	0.014	0.015	00.7	67.5	0.044	0.003	0.000004	0.000004	0.0031	0.0032	0.0048	0.0055	0.004
OF05	12-Oct-2017		0.680	0.72	0.00001	0.00003	0.030	0.032	50.0	49.3	0.226	0.235		0.000002	0.0029	0.0033	0.0010	0.0011	3
OF05	27-Sep-2018	0.0613	0.785	0.743	0.0002	0.0027	0.029	0.031	51.3	48.7	0.22	0.217	0.000001	0.000001	0.0034	0.0032	0.0012	0.0015	
OF05	3-Oct-2019	0.0154	0.166	0.723	0.000005	0.00039	0.032	0.029	47.4	47.5	0.198	0.194		0.000005	0.0034	0.0032	0.00096	0.0011	0.002
OF05 OF05	28-Oct-2020	0.0082	0.731 <b>0.59</b>	0.833	0.00002 0.00006	0.00010 0.00080	0.029 0.030	0.032 0.031	47.2 49.0	49.9 48.9	0.196 <b>0.210</b>	0.2 <b>0.212</b>		0.000005 0.000003	0.0035 0.0033	0.0037 0.0034	0.00096 0.0010	0.0011 0.0012	0.005 0.004
	Average	0.0210	0.05	0.10			0.000	0.001		40.5	0.210	V.212	0.000003		0.0033	0.0034	0.0010	0.0012	0.004
OF06	12-Oct-2017	0.364	0.010	0.010	0.0017	0.00180	0.043	0.045	64.6	64.7	0.0084	0.0087	0.000004	0.000006	0.0047	0.0052	0.0032	0.0033	
OF06	2018		0.010	0.010	0.000.00			0.000	2.55	0.000				0.000000	0.0011		0.0015		
OF06	3-Oct-2019	0.354	0.019	0.040	0.00316	0.00484	0.0006	0.001	0.094	0.084	0.0004	0.0008		0.000005	0.0041	0.0042	0.0045	0.0037	0.036
OF06 OF06	28-Oct-2020 26-Oct-2021	0.152	0.011	0.076	0.00112 0.00138	0.00306	0.001 0.002	0.002	0.274 0.117	0.268	0.0011	0.0022 0.0012	0.000005	0.000005	0.0042 0.0038	0.0045 0.0039	0.0205	0.0213 0.0010	0.02
OF06	Average	0.291	0.011 0.013	0.061 0.047	0.00138	0.00249	0.002	0.002	16.27	0.124 16.29	0.0005 0.0026	0.0012	0.000005	0.000005	0.0036	0.0039	0.0010 0.0073	0.0010	0.03 0.03
				0.047												0.0040			0.00
OF07	12-Oct-2017	0.0039	0.350	0.41	0.00001	0.00004	0.057	0.058	58.4	59.0	0.898	0.914	0.000002	0.000002	0.0011	0.0013	0.0004	0.0004	
OF07	19-Oct-2018	0.0037	0.393	0.43	0.0002	0.0002	0.06	0.059	64.9	70.1	1	1.02	0.000001	0.000001	0.0012	0.0014	0.0004	0.0004	
OF07	2-Oct-2019	0.0162	0.014	0.234	0.00007	0.0024	0.008	0.008	0.274	0.263	0.0044	0.0057	0.000005	0.000005	0.0012	0.0012	0.0002	0.0003	0.002
OF07	29-Oct-2020	0.009	0.273	0.379	0.00016	0.0056	0.051	0.057	64.6	65.6	0.981	0.971	0.000005	0.000005	0.0013	0.0015	0.0005	0.0005	0.005
OF07 OF07	26-Oct-2021	0.0041	0.001 0.206	0.304	0.00001 0.00009	0.0002 0.0017	0.06 0.047	0.055 0.047	64.3 <b>50.5</b>	67.7 <b>52.5</b>	0.907 <b>0.758</b>	0.871 0.762	0.000005 0.000004	0.000005	0.0013 0.0012	0.0013 0.0013	0.0004 0.0004	0.0005 0.0004	0.005 0.004
0107	Average	0.0074	J.200	0.001	0.0000	0.0017	3.047	3.047	30.3	32.3	0.700	J.702	0.00004	0.000004	0.001E	0.0010	0.0004	0.0004	3.004

Table 2a: Off Site Groundwater Water Chemistry Sample Results Summary by Well (OF01 to OF07)

Table 2a: Off Site Gro	oundwater water	Chemistry San	ipie Kesuits Si	ummary by w	ell (OFU1 to O	)FU/)													
		Phosphorus	Potassium	Potassium	Rubidium	Rubidium	Selenium	Selenium	Silicon (Si)-	Silicon (Si)-	Silver (Ag)-	Silver (Ag)-	Sodium (Na)-	Sodium (Na)-	Strontium	Strontium	Sulfur (S)-	Sulfur (S)-	Tellurium
Client Sample ID	Date Sampled	(P)-Total	(K)-		(Rb)-		(Se)-	(Se)-Total	` '	. , ,			, ,		(Sr)-		, ,	Total	(Te)-
-		(P)-10tai	Dissolved	(K)-Total	Dissolved	(Rb)-Total	Dissolved	(Se)-10tai	Dissolved	Total	Dissolved	Total	Dissolved	Total	Dissolved	(Sr)-Total	Dissolved	Total	Dissolved
Unit		mg/L	mg/L	mg/L	mg/L	mg/L	mg/L	mg/L	mg/L	mg/L	mg/L	mg/L	mg/L	mg/L	mg/L	mg/L	mg/L	mg/L	mg/L
01110	PWQO	0.03	mg/ 2	mg/ E	mg/L	mg/ z	mg/L	0.10	mg/ E	mg/L	mg/2	0.00010	mg/2	mg/L	g. L	mg/ 2	mg/ E	mg/L	mg/2
	ODWG	0.00					0.050	0.10				0.00010							
	ODWG						0.050												
OF01(-01)	11-Oct-2017	0.0083	5.26	5.25			0.0002	0.0002			0.00001	0.00001	29.5	28.6	0.972	1.05			0.00003
OF01(-01)	26-Sep-2018	0.139	1.73	1.67	0.00051	0.00048	0.000025	0.00004	10.3	10.3	0.0000005	0.000007	252	260	0.0162	0.0144	23.3	25.3	0.000005
OF01-01	3-Oct-2019	0.005	5.49	5.31	0.00031	0.00045	0.00007	0.000015	10.5	10.4	0.0000005	0.000001	31.3	30.7	1.01	1	24	23.3	0.000045
OF01-01	3-Nov-2020	0.003	5.51	5.63	0.00146	0.0013	0.00007	0.00003	10.8	11.5	0.000001	0.000007	29.9	31.8	1.03	1.06	23.6	24	0.000043
	_																		
OF01-01	Average	0.043	4.50	4.47	0.00114	0.00115	0.00008	0.00007	10.53	10.73	0.000005	0.000006	85.7	87.8	0.757	0.781	23.6	24.2	0.00003
OF01-2	3-Oct-2019	0.01	5.35	5.17	0.00123	0.0013	0.00021	0.00004	11	11	0.0000005	0.000001	28.8	29.1	0.959	0.962	17.9	17.4	0.00007
OF01-2	3-Nov-2020	0.03	5.2	5.33	0.00128	0.00129	0.00001	0.000035	11.3	11.7	0.000001	0.000001	28.4	29.8	0.975	1.02	19	18.2	0.00003
OF01-02		0.020	5.28	5.25	0.00126	0.00123	0.00011	0.00003	11.15	11.35	0.000001	0.000001	28.6	29.5	0.967	0.991	18.5	17.80	0.00005
OF01-02	Average	0.020	5.26	3.23	0.00126	0.00130	0.00011	0.00004	11.15	11.33	0.000001	0.000001	20.6	29.5	0.367	0.551	10.5	17.00	0.00003
OF01-3	3-Oct-2019	0.01	5.35	5.17	0.00123	0.0013	0.00021	0.00004	11	11	0.0000005	0.000001	28.8	29.1	0.959	0.962	17.9	17.4	0.00007
OF01-3	3-Nov-2020	0.08	4.92	5.13	0.00176	0.00181	0.00003	0.000015	13.1	13	0.000004	0.000005	11.7	12.2	0.435	0.447	6	6	0.00001
OF01-03	Average	0.045	5.14	5.15	0.00150	0.00156	0.00012	0.00003	12.05	12.00	0.000002	0.000003	20.3	20.7	0.697	0.705	12.0	11.70	0.00004
-101-00	,gc	310-10	J.1.4		2.55100	2.50,00	5.500 IL	2.2000	12.50	12.00	2.300302	2.30000	20.0		3.55,	3.130			5.55554
OF02	11-Oct-2017	0.03	5.52	5.28			0.0002	0.0002			0.00001	0.00001	30.9	26.6	0.713	0.701			0.00002
OF02	25-Sep-2018	0.0645	6.05	5.7	0.00113	0.00111	0.00003	0.00006	10.7	10.6	0.0000005	0.000003	30.5	31.9	0.821	0.752	12.4	13.7	0.00004
OF02	4-Oct-2019	0.01	4.64	4.33	0.00288	0.00268	0.000385	0.00031	9.91	9.82	0.000001	0.000001	20.3	19.8	0.543	0.536	7.1	6.9	0.000005
OF02	28-Oct-2020	0.06	5.86	6.28	0.00133	0.00136	0.000005	0.000025	10.4	11.7	0.000003	0.000002	30.5	32	0.791	0.797	13	14.4	0.00001
OF02	26-Oct-2021	0.045	4.83	4.74	0.00148	0.00141	0.00012	0.000155	10.7	11.1	0.0000005	0.000005	24.1	24	0.643	0.662	12.2	13	0.00002
OF02	Average	0.042	5.38	5.27	0.00171	0.00164	0.00015	0.00015	10.43	10.81	0.000003	0.000004	27.3	26.9	0.702	0.690	11.2	12.0	0.000019
OF03	11-Oct-2017	0.0081	3.15	3.18			0.0002	0.0002			0.00001	0.00001	13.7	12.3	0.276	0.306			0.00001
OF03	27-Sep-2018	0.009	1.57	1.54	0.00057	0.0006	0.0003	0.0003	8.92	8.85	0.0000005	0.000001	7.74	8.25	0.233	0.22	2.1	2.1	0.000005
OF03	3-Oct-2019	0.005	3.06	2.89	0.00099	0.00103	0.000135	0.00012	11.6	11.6	0.0000005	0.000001	13.4	13.2	0.307	0.308	5.5	5.5	0.00002
OF03	29-Oct-2020	0.01	3.25	3.38	0.0011	0.00119	0.00023	0.00029	12.1	12.9	0.0000005	0.000001	13.7	14.3	0.31	0.313	5.8	6.6	0.00005
OF03	26-Oct-2021	0.02	2.48	2.64	0.00092	0.00098	0.000295	0.00022	11.9	12.2	0.0000005	0.000003	11.7	11.8	0.299	0.294	5	5.6	0.00001
OF03	Average	0.010	2.70	2.73	0.00090	0.00095	0.00023	0.00023	11.13	11.39	0.000002	0.000003	12.0	12.0	0.285	0.288	4.6	5.0	0.000019
0.50		0.0010		2 12									40.0	45.0	2 22 1				
OF04	11-Oct-2017	0.0018	3.33	3.40			0.0018	0.0016			0.00001	0.00001	48.3	45.9	0.934	1.05			0.00002
OF04	26-Sep-2018	0.0030	3.53	3.44	0.00121	0.00115	0.0018	0.0017	8.45	8.81	0.0000015	0.000003	46.6	48.3	0.983	0.959	12.3	13.7	0.00003
OF04	3-Oct-2019	0.005	2.82	2.6	0.00122	0.00115	0.00244	0.00197	8.6	8.61	0.0000005	0.000001	37.8	37.2	0.866	0.879	8.5	8.3	0.000035
OF04	28-Oct-2020	0.015	3.29	3.28	0.00128	0.0014	0.00163	0.00151	9	9.86	0.000005	0.00001	40.7	42.7	1.07	1.09	10.6	10.8	0.00001
OF04	26-Oct-2021	0.005	2.82	3	0.00116	0.00114	0.00308	0.00241	9.75	9.95	0.000001	0.000004	30.7	31.9	0.763	0.824	9.2	10.2	0.00001
OF04	Average	0.006	3.16	3.14	0.00122	0.00121	0.00215	0.00184	8.95	9.31	0.000004	0.000006	40.8	41.2	0.923	0.960	10.2	10.8	0.000021
0505	40.0-1.0047	0.0005	4.50	4.00			0.0000	0.0000			0.00004	0.00004	40.0	40.7	0.045	0.000			0.00004
OF05	12-Oct-2017	0.0085	4.52	4.66	0.00004	0.00040	0.0002	0.0002	0.74	0.00	0.00001	0.00001	13.6	12.7	0.345	0.368	7.5	0.5	0.00001
OF05	27-Sep-2018	0.0035	4.48	4.28	0.00631	0.00612	0.00005	0.000045	9.71	9.82	0.0000005	0.00002	11.4	11.5	0.364	0.341	7.5	8.5	0.000025
OF05	3-Oct-2019	0.005	4.32	4.26	0.00642	0.00631	0.00008	0.00007	9.39	9.16	0.0000015	0.000004	12	11.5	0.347	0.332	8.1	7.9	0.00001
OF05	28-Oct-2020	0.01	4.45	4.69	0.0064	0.00666	0.00005	0.00008	9.45	10.2	0.000002	0.000003	11.1	11.5	0.334	0.344	8	8.4	0.00001
OF05	Average	0.007	4.44	4.47	0.00638	0.00636	0.00010	0.00010	9.52	9.73	0.000004	0.000009	12.0	11.8	0.348	0.346	7.9	8.3	0.000014
OF06	12-Oct-2017	0.0458	4.70	4.88			0.0002	0.0002			0.00008	0.00027	12.0	12.1	0.384	0.393			0.00002
OF06	2018	0.0430	4.70	4.00			0.0002	0.0002			0.00000	0.00027	12.0	12.1	0.304	0.000			0.00002
OF06	3-Oct-2019	0.025	0.63	0.59	0.00078	0.00071	0.0011	0.00106	7.75	7.78	0.000006	0.00011	242	242	0.0011	0.0000	3.4	3.5	0.000005
OF06	28-Oct-2019		0.63 3.69				0.0011	0.00106					243 263	242 273	0.0011	0.0009	3.4 5.6	3.5 5.8	
		0.0450		3.83	0.00128	0.00124			10.3	10.8	0.00008	0.00022			0.0027	0.0026			0.00001
OF06	26-Oct-2021	0.0300	0.99	0.99	0.00097	0.00097	0.000495	0.00044	10.4	10.6	0.00003	0.00005	277	274	0.0012	0.0011	4.8	5	0.00001
OF06	Average	0.0365	2.50	2.57	0.00101	0.00097	0.00050	0.00048	9.5	9.7	0.00005	0.00016	199	200	0.0973	0.0994	4.6	4.8	0.00001
OF07	12-Oct-2017	0.0001	4.33	4.34			0.0002	0.0002			0.00001	0.00001	16.5	16.7	0.687	0.719			0.00003
OF07	19-Oct-2018	0.0005	4.38	4.53	0.00154	0.00156	0.00003	0.000035	10.4	10.5	0.0000005	0.000001	17.5	18.4	0.667	0.705	28.6	29.7	0.00003
OF07	2-Oct-2019	0.005	0.83	0.77	0.00025	0.00026	0.00002	0.000035	9.47	9.45	0.0000005	0.000001	293	290	0.0035	0.0033	25.6	25.4	0.000005
OF07	29-Oct-2020	0.005	4.94	5.11	0.00023	0.00020	0.00002	0.000023	9.94	10.9	0.0000001	0.000005	18.6	19.2	0.659	0.718	26.8	26	0.000003
OF07	26-Oct-2021	0.005	5.95	6.01	0.00172	0.00172	0.000015	0.00003	10.5	10.8	0.0000001	0.000003	68.6	67.7	0.033	0.718	27.6	29	0.00002
OF07		0.003	4.09	4.15	0.00216	0.00207	0.00006	0.00002	10.5	10.4	0.000003	0.000004	82.8	82.4	0.469	0.497	27.2	27.5	0.00001
OF07	Average	0.003	4.03	4.10	0.00142	0.00140	0.00006	0.00006	10.1	10.4	0.000003	0.000004	02.0	02.4	0.469	0.437	21.2	21.5	0.00002

Table 2a: Off Site Groundwater Water Chemistry Sample Results Summary by Well (OF01 to OF07)

Table 2a: Off Site Gro	Junuwater wate	Chemistry 3	ampie kesuits s	ummary by wei	(OFUI tO OFU)	1													
Client Sample ID	Data Campled	Tellurium	Thallium (TI)-	Thallium (TI)-	Thorium (Th)-	Thorium (Th)-	Tin (Sn)-	Tin (Sn)-	Titanium (Ti)-	Titanium (Ti)-	Tungsten (W)	Tungsten	Uranium	Uranium (U)	Vanadium	Vanadium	Zinc (Zn)-	Zinc (Zn)-	Zirconium
Client Sample ID	Date Sampled	(Te)-Total	Dissolved	Total	Dissolved	Total	Dissolved	Total	Dissolved	Total	Dissolved	(W)-Total	(U)- Dissolved	Total	(V)- Dissolved	(V)-Total	Dissolved	Total	(Zr)- Dissolved
Unit		mg/L	mg/L	mg/L	mg/L	mg/L	mg/L	mg/L	mg/L	mg/L	mg/L	mg/L	mg/L	mg/L	mg/L	mg/L	mg/L	mg/L	mg/L
OTIL	PWQO	mg/L	mg/2	0.00030	mg/ L	mg/ E	mg/ L	mgrz	mg/2	mg/2	mg/ L	mg/L	mg/L	0.0050	mgrz	0.0060	mg/2	0.020	mgrz
	ODWG			0.0000									0.020	0.000		0.000		0.020	
OF01(-01)	11-Oct-2017	0.0001	0.000002	0.000002			0.00002	0.00002	0.00005	0.0001	0.00006000	0.00007	0.0019	0.0021	0.00005	0.00005	0.0005	0.0005	0.0002
OF01(-01)	26-Sep-2018	0.00002	0.0000001	0.0000002	0.000002	0.000002	0.0054	0.0038	0.00002	0.00006	0.000022	0.000032	0.0021	0.002	0.0001	0.0001	0.134	0.130	0.00009
OF01-01 OF01-01	3-Oct-2019 3-Nov-2020	0.0001 0.00006	0.0000001	0.0000002 0.000005	0.000002 0.00001	0.000001 0.00001	0.000005	0.00001	0.00002 0.00002	0.00002 0.0002	0.000064 0.000072	0.000064 0.00007	0.0014	0.0019 0.0021	0.00004 0.00002	0.00005	0.0172 0.0036	0.0004 0.0005	0.0002
OF01-01	Average	0.00008	0.0000011	0.000003	0.000001	0.00001	0.000005	0.00002	0.00002	0.0002	0.000072	0.00007	0.002	0.0021	0.00002	0.00006	0.0038	0.0005	0.0002
01-01	Average	0.00007	0.0000011	0.0000019	0.000003	0.00004	0.00136	0.00036	0.00003	0.00010	0.00003	0.00006	0.0019	0.0020	0.00005	0.00006	0.0300	0.000	0.00017
OF01-2	3-Oct-2019	0.00004	0.0000001	0.0000002	0.000002	0.000001	0.000005	0.00001	0.00002	0.00008	0.000068	0.000064	0.0015	0.0016	0.00004	0.00005	0.0106	0.0104	0.0002
OF01-2	3-Nov-2020	0.00008	0.000002	0.000005	0.00001	0.00001	0.000015	0.00003	0.00002	0.00006	0.000046	0.00005	0.0017	0.0017	0.00002	0.00005	0.0126	0.009	0.00007
OF01-02	Average	0.0000600	0.0000011	0.0000026	0.000006	0.000006	0.000010	0.00002	0.00002	0.00007	0.00006	0.0001	0.0016	0.00165	0.00003	0.0001	0.0116	0.0097	0.00014
OF01-3	3-Oct-2019	0.00004	0.0000001	0.0000002	0.000002	0.000001	0.000005	0.00001	0.00002	0.00008	0.000068	0.000064	0.0015	0.0016	0.00004	0.00005	0.0106	0.0104	0.0002
OF01-3	3-Nov-2020	0.00002	0.000002	0.000005	0.00001	0.00001	0.000005	0.00005	0.00008	0.0012	0.000054	0.00006	0.0011	0.0012	0.00002	0.0002	0.0008	0.0025	0.0006
OF01-03	Average	0.0000300	0.0000011	0.0000026	0.000006	0.000006	0.000005	0.00003	0.00005	0.00064	0.00006	0.0001	0.0013	0.00140	0.00003	0.0001	0.0057	0.0065	0.00040
OF02	11-Oct-2017	0.00007	0.000002	0.000002			0.00002	0.00002	0.00005	0.0001	0.00006000	0.000060	0.0024	0.0023	0.00005	0.0002	0.0035	0.0055	0.00006
OF02	25-Sep-2018	0.00007	0.000002	0.00003	0.000002	0.00002	0.00002	0.00002	0.00003	0.00008	0.00007	0.000072	0.0024	0.0023	0.00003	0.0002	0.0033	0.0033	0.00006
OF02	4-Oct-2019	0.00002	0.0000001	0.0000002	0.000002	0.000001	0.000005	0.0022	0.00002	0.0002	0.00002	0.000012	0.0043	0.0049	0.0003	0.0003	0.177	0.017	0.0002
OF02	28-Oct-2020	0.00004	0.000002	0.000005	0.00001	0.00001	0.000005	0.00005	0.00002	0.0002	0.000066	0.00008	0.0016	0.0016	0.00004	0.00005	0.0032	0.0035	0.00006
OF02	26-Oct-2021	0.00006	0.000002	0.000005	0.00001	0.00001	0.000005	0.0004	0.00006	0.0001	0.000044	0.00005	0.003	0.0032	0.00002	0.0002	0.0014	0.007	0.0001
OF02	Average	0.000054	0.000001	0.000008	0.00001	0.00001	0.00001	0.0006	0.00003	0.0001	0.000052	0.00006	0.0025	0.0026	0.0001	0.0002	0.038	0.007	0.0001
OF03	11-Oct-2017	0.00003	0.000002	0.000002			0.00002	0.00002	0.00005	0.0002	0.00002000	0.00003	0.0025	0.0027	0.0001	0.0002	0.0220	0.02	0.00008
OF03	27-Sep-2018	0.00006	0.000002	0.000002	0.000002	0.00001	0.00002	0.00002	0.0003	0.0002	0.00002000	0.000014	0.0023	0.0027	0.0003	0.0002	0.0220	0.143	0.0002
OF03	3-Oct-2019	0.00001	0.0000001	0.0000002	0.000002	0.000001	0.00001	0.00001	0.00002	0.0003	0.000012	0.000012	0.0031	0.0034	0.0015	0.0003	0.904	0.0586	0.0001
OF03	29-Oct-2020	0.00002	0.000002	0.000005	0.00001	0.00001	0.00001	0.00002	0.00002	0.0002	0.000024	0.00002	0.0031	0.0033	0.00008	0.0002	0.0084	0.009	0.00009
OF03	26-Oct-2021	0.00004	0.000002	0.000005	0.00001	0.00001	0.00001	0.00003	0.00002	0.0003	0.000014	0.00002	0.0037	0.0035	0.0001	0.0003	0.0152	0.017	0.0001
OF03	Average	0.000032	0.000001	0.000003	0.00001	0.00001	0.00001	0.0001	0.00008	0.0005	0.000018	0.00002	0.0032	0.0033	0.0004	0.0003	0.197	0.049	0.0001
OF04	11-Oct-2017	0.0001	0.000002	0.000002			0.00002	0.00004	0.00005	0.0001	0.00009000	0.0001200	0.0026	0.0028	0.0003	0.0004	0.0200	0.019	0.0003
OF04	26-Sep-2018	0.0001	0.0000013	0.0000016	0.000002	0.000001	0.00008	0.00004	0.00002	0.0001	0.00009	0.000088	0.0024	0.0023	0.0003	0.0005	0.0314	0.03	0.0004
OF04	3-Oct-2019	0.00005	0.0000001	0.0000002	0.00006	0.000001	0.000015	0.00003	0.00004	0.00002	0.000286	0.000112	0.0017	0.0019	0.0003	0.0006	0.0312	0.049	0.0005
OF04	28-Oct-2020	0.00008	0.000002	0.000005	0.00001	0.00001	0.00006	0.0003	0.00002	0.0002	0.000114	0.00013	0.0021	0.0022	0.0002	0.0003	0.0416	0.062	0.0005
OF04	26-Oct-2021	0.00006	0.000002	0.000005	0.00001	0.00001	0.000005	0.00005	0.00004	0.00003	0.000064	0.00008	0.0021	0.0021	0.0003	0.0004	0.0058	0.008	0.0003
OF04	Average	0.000078	0.000001	0.000003	0.00002	0.00001	0.00004	0.0001	0.00003	0.0001	0.000129	0.00011	0.0022	0.0023	0.0003	0.0004	0.026	0.033	0.0004
OF05	12-Oct-2017	0.00004	0.000002	0.000008			0.00002	0.00002	0.00005	0.0001	0.00001000	0.00002	0.0041	0.0044	0.00005	0.00005	0.0030	0.0025	0.0002
OF05	27-Sep-2018	0.00004	0.0000043	0.0000036	0.000002	0.000001	0.000015	0.00099	0.00002	0.00004	0.000016	0.000012	0.0043	0.004	0.0001	0.0003	0.0138	0.0198	0.0002
OF05	3-Oct-2019	0.00001	0.0000025	0.0000002	0.000008	0.000001	0.000005	0.0002	0.00002	0.00002	0.000122	0.00001	0.004	0.004	0.00004	0.0001	0.0066	0.0066	0.0002
OF05	28-Oct-2020	0.00004	0.00001	0.000005	0.00001	0.00001	0.000005	0.0001	0.00002	0.0001	0.000014	0.00001	0.0044	0.0046	0.00006	0.00005	0.0018	0.0020	0.0002
OF05	Average	0.000033	0.000005	0.000004	0.00001	0.00000	0.00001	0.0003	0.00003	0.0001	0.000041	0.00001	0.0042	0.0043	0.0001	0.0001	0.006	0.008	0.0002
OF06	12-Oct-2017	0.00004	0.000006	0.000008			0.00002	0.00002	0.0001	0.0002	0.00001	0.00001	0.0058	0.0060	0.0005	0.0005	0.0790	0.08	0.0002
OF06	2018	2.22341													2.2200		2,2,00		
OF06	3-Oct-2019	0.00001	0.0000001	0.0000002	0.000002	0.000001	0.0002	0.0022	0.0002	0.0005	0.000008	0.000002	0.0064	0.0070	0.0013	0.0007	0.3970	0.107	0.0003
OF06	28-Oct-2020	0.00002	0.000002	0.00001	0.00001	0.00001	0.000025	0.0009	0.00004	0.0003	0.00001	0.00002	0.0064	0.0067	0.0004	0.0007	0.0642	0.0685	0.0002
OF06	26-Oct-2021	0.00002	0.000002	0.000005	0.00001	0.00001	0.0005	0.0017	0.0003	0.0008	0.000008	0.00001	0.0043	0.0044	0.0005	0.0005	0.0198	0.0145	0.0002
OF06	Average	0.00002	0.000003	0.000006	0.00001	0.00001	0.0002	0.0012	0.0002	0.0005	0.00001	0.00001	0.0057	0.0060	0.001	0.0006	0.1400	0.0675	0.0002
OF07	12-Oct-2017	0.0001	0.000002	0.000002			0.00002	0.00002	0.0001	0.0001	0.00001	0.00001	0.0047	0.0049	0.0001	0.0001	0.0040	0.0050	0.00004
OF07	19-Oct-2018	0.00007	0.0000002	0.000001	0.000002	0.000001	0.000005	0.00001	0.00002	0.0001	0.00001	0.00001	0.0047	0.0050	0.0001	0.0003	0.0206	0.0224	0.00003
OF07	2-Oct-2019	0.00001	0.0000001	0.0000002	0.000002	0.000001	0.0001	0.0004	0.00002	0.0002	0.00001	0.00001	0.0039	0.0044	0.00008	0.0001	0.0068	0.0126	0.00004
OF07	29-Oct-2020	0.00006	0.000002	0.000005	0.00001	0.00001	0.000005	0.0002	0.00002	0.0001	0.00001	0.00001	0.0047	0.0052	0.00002	0.0001	0.0024	0.0030	0.00002
OF07	26-Oct-2021	0.00004	0.000002	0.000005	0.00001	0.00001	0.000005	0.00003	0.00002	0.0001	0.00001	0.00001	0.0042	0.0045	0.00002	0.0001	0.0018	0.0035	0.00003
OF07	Average	0.00006	0.000001	0.000003	0.00001	0.00001	0.00003	0.00013	0.00004	0.0001	0.00001	0.00001	0.004	0.0048	0.00006	0.00013	0.0071	0.0093	0.00003
		1							1	ı									

Table 2a: Off Site Groundwater Water Chemistry Sample Results Summary by Well (OF01 to OF07)

		Zirconium
Client Sample ID	Date Sampled	(Zr)-Total
Unit		mg/L
	PWQO	
	ODWG	
OF01(-01)	11-Oct-2017	0.0002
OF01(-01)	26-Sep-2018	0.00006
OF01-01	3-Oct-2019	0.0002
OF01-01	3-Nov-2020	0.0002
OF01-01	Average	0.00017
OF01-2	3-Oct-2019	0.0002
OF01-2	3-Nov-2020	0.0001
OF01-02	Average	0.00015
OF01-3	3-Oct-2019	0.0002
OF01-3	3-Nov-2020	0.0002
OF01-03	Average	0.00045
OF02	11-Oct-2017	0.00006
OF02	25-Sep-2018	0.00008
OF02 OF02	4-Oct-2019 28-Oct-2020	0.0002
OF02	26-Oct-2021	0.0000
OF02	Average	0.0001
OF03	11-Oct-2017	0.0001
OF03	27-Sep-2018	0.0002
OF03 OF03	3-Oct-2019 29-Oct-2020	0.0002 0.0001
OF03	26-Oct-2021	0.0001
OF03	Average	0.0002
OF04	11-Oct-2017	0.0005
OF04 OF04	26-Sep-2018 3-Oct-2019	0.0004 0.0004
OF04	28-Oct-2020	0.0004
OF04	26-Oct-2021	0.0003
OF04	Average	0.0004
OF05	12-Oct-2017	0.0002
OF05	27-Sep-2018	0.0002
OF05 OF05	3-Oct-2019 28-Oct-2020	0.0002 0.0002
OF05	Average	0.0002
OF06	12-Oct-2017	0.0002
OF06	2018	0.0000
OF06 OF06	3-Oct-2019 28-Oct-2020	0.0002 0.0002
OF06	26-Oct-2021	0.0002
OF06	Average	0.0002
OF07	12-Oct-2017	0.00004
OF07	19-Oct-2018	0.000038
OF07	2-Oct-2019 29-Oct-2020	0.00005
OF07 OF07	26-Oct-2021	0.00004 0.00004
OF07	Average	0.00004

Table 2b: Off Site Groundwater Water Chemistry Sample Results Summary by Well (OF08 to OFFB)

Table 2b: Off Site Gro	oundwater water	Chemistry Sai	mpie Results 3	Summary b	y well (OFU8 to	OFFB)															
		Alkalinity,	Ammonia,	Chloride	Conductivity	Cyanide,	Cyanide,	Cyanide,	Hardness	Nitrate	Nitrite		Sulfate	Total	Aluminum	Aluminum	Antimony	Antimony	Arsenic (As)-	Arsenic	Barium
Client Sample ID	Date Sampled	Total (as	Total (as N)		(EC)	Free	Total	Weak Acid	(as	(as N)	(as N)	pН	(SO4)	Dissolved	(AI)-	(AI)-Total	(Sb)-	(Sb)-Total	Dissolved	(As)-Total	(Ba)-
		CaCO3)	Total (as iv)	(0)	(LC)	rice	Total	Dissolved	CaCO3)	(as iv)	(as IV)		(304)	Solids	Dissolved	(AI)-Total	Dissolved	(SD)-Total	Dissolved	(As)-10tai	Dissolved
Unit		mg/L	mg/L	mg/L	uS/cm	mg/L	mg/L	mg/L	mg/L	mg/L	mg/L	pН	mg/L	mg/L	mg/L	mg/L	mg/L	mg/L	mg/L	mg/L	mg/L
	PWQO						0.0050					6.5-8.5				0.0750		0.020		0.005	
	ODWG					0.20	0.20			10	1.00	6.5-8.5			0.100		0.006		0.01		1.00
OF08	13-Oct-2017	429	0.076	19.9	790	0.0001	0.0002	0.0001	405	0.005		7.28	9.44	475	0.0020	0.0035	0.00004	0.00001	0.00040	0.0005	0.092
OF08	19-Oct-2018	425	0.12	25.5	836	0.0001	0.0002	0.0003	445	0.015	0.004	7.29	9.68	440	0.0024	0.0002	0.000005	0.00002	0.0004	0.0005	0.092
OF08	2-Oct-2019	421	0.09	29.7	859	0.0001	0.0002	0.0002	10.3	0.001	0.002	7.28	10.4	516	0.0024	0.0002	0.00003	0.00002	0.0003	0.0003	0.002
OF08	29-Oct-2020	422	0.042	46.1	883	0.0004	0.0006	0.001	425	0.708	0.001	7.96	11.0	516	0.0004	0.0008	0.00002	0.00002	0.0003	0.0004	0.095
OF08	26-Oct-2021	428	0.056	76.4	965	0.0003	0.0002	0.0001	448	0.010	0.001	7.58	11.6	580	0.0002	0.0002	0.000005	0.00002	0.0002	0.0003	0.103
OF08	Average	425	0.077	39.52	867	0.000	0.000	0.000	347	0.148	0.002	7.48	10.4	505	0.001	0.001	0.000020	0.000018	0.0003	0.000	0.077
0.5144	10.0.1.0010	= 1.0										7.10									
OF09	13-Oct-2017	546	0.256	1.02	948	0.0001	0.0002	0.0001	508	0.005		7.42	33.7	555	0.0010	0.0100	0.00003	0.00003	0.00620	0.0087	0.106
OF09	26-Sep-2018	524	0.356	1.08	997	0.0005	0.0002	0.0001	536	0.015	0.003	7.80	36.7	554	0.0006	0.0028	0.000005	0.00002	0.0069	0.0071	0.114
OF09	4-Oct-2019	558	0.196	1.12	958	0.0001	0.0004	0.0001	523	0.001	0.002	8.04	30.5	536	0.0004	0.003	0.00008	0.00008	0.0039	0.0043	0.102
OF09	28-Oct-2020	552	0.21	1.07	953	0.0005	0.0002	0.0001	524	0.036	0.001	7.99	35.4	558	0.0004	0.0042	0.00001	0.00002	0.0056	0.0074	0.104
OF09	26-Oct-2021	576	0.242	1.64	988	0.0002	0.0002	0.0001	498	0.002	0.001	7.79	37.3	526	0.0002	0.0042	0.00001	0.00003	0.0012	0.004	0.102
OF09	Average	551	0.252	1.19	969	0.000	0.000	0.000	518	0.012	0.002	7.81	34.7	546	0.001	0.005	0.000027	0.000036	0.0048	0.006	0.106
OF10	14-Oct-2017	489	0.118	38.5	947	0.0001	0.0002	0.0001	406	0.790		7.11	18.0	545	0.0010	0.0090	0.00015	0.00015	0.00050	0.0005	0.097
OF10	2018	4,00	0.110	00.0	0 11	0.0001	0.0002	0.0001	100	0.1700			10.0	0.10	0.0010	0.0000	0.00010	0.00010	0.0000	0.0000	0.007
OF10	4-Oct-2019	458	0.006	16.5	838	0.0001	0.0006	0.0001	390	0.425	0.004	7.81	7.8	468	0.0018	0.009	0.00021	0.00022	0.0005	0.0005	0.084
OF10	28-Oct-2020	441	0.054	42.8	924	0.0003	0.0002	0.0001	370	2.120	0.001	7.98	21.3	532	0.0014	0.0052	0.0001	0.00012	0.0004	0.0004	0.086
OF10	26-Oct-2021	416	0.242	15.9	769	0.0001	0.0002	0.0001	334	0.322	0.002	7.76	10.3	412	0.0014	0.01	0.00022	0.00025	0.0004	0.0007	0.075
OF10	Average	451	0.105	28.4	870	0.0002	0.0003	0.0001	375.0	0.914	0.002	7.7	14.3	489	0.0014	0.0083	0.00017	0.0002	0.0005	0.0005	0.0855
0.10		4.01	000						0.0.0					-100							
OF11	4-Oct-2018	470	0.118	6.21	837	0.0004	0.0002	0.0001	459	0.050	0.001	7.69	6.3	458	0.0026	0.0072	0.00036	0.0004	0.0006	0.0006	0.068
OF11	2-Oct-2019	327	0.01	3.48	725	0.0001	0.0008	0.0004	405	0.015	0.001	7.5	1.9	412	0.0022	0.011	0.00033	0.00034	0.0005	0.0006	0.067
OF11	29-Oct-2020	574	0.066	8.44	982	0.0003	0.0006	0.0007	552	0.077	0.002	7.98	7.3	540	0.0002	0.0024	0.00015	0.00015	0.0014	0.0017	0.11
OF11	27-Oct-2021	546	0.046	8.87	932	0.0001	0.0004	0.0001	502	0.026	0.001	7.63	7.5	486	0.0002	0.0056	0.00032	0.00049	0.0005	0.0016	0.094
OF11	Average	479	0.060	6.75	869	0.000	0.001	0.000	480	0.042	0.001	7.70	5.7	474	0.001	0.007	0.000290	0.000345	0.0008	0.001	0.085
OF12	28-Oct-2020	400	0.24	3.38	728	0.0002	0.0002	0.0001	356	0.041	0.000	8.21	23.2	436	0.0006	0.0016	0.00002	0.00003	0.0111	0.011	0.093
OF12	27-Oct-2021	387	0.268	2.99	702	0.0002	0.0002	0.0001	322	0.002	0.000	8.06	29.3	384	0.0002	0.0006	0.000005	0.00003	0.0065	0.011	0.082
OF12	Average	394	0.254	3.19	715	0.0002	0.0002	0.0001	339	0.002	0.001	8.14	26.3	410	0.0002	0.0001	0.0000	0.0000	0.0088	0.0122	0.0875
OF 12	Average	354	0.254	3.13	/15	0.0002	0.0002	0.0001	339	0.022	0.001	0.14	20.3	410	0.0004	0.0011	0.0000	0.0000	0.0088	0.0122	0.0075
OF13	2-Nov-2020	575	0.044	7.14	977	0.0006	0.0002	0.0003	523	0.096	0.014	7.63	19.8	548	0.0004	0.0002	0.00004	0.00004	0.0002	0.0004	0.127
OF13	27-Oct-2021	526	0.014	1.12	893	0.0001	0.0002	0.0001	460	0.630	0.001	7.74	18.9	462	0.0002	0.0022	0.00007	0.00008	0.0001	0.0002	0.133
OF13	Average	551	0.029	4.13	935	0.0004	0.0002	0.0002	492	0.363	0.0075	7.69	19.4	505	0.0003	0.00120	0.00006	0.00006	0.00015	0.0003	0.130
OF14	27-Oct-2021	390	0.01	5.24	822	0.0001	0.0002	0.0001	0.81	0.002	0.001	8.41	62.2	460	0.001	0.0012	0.000005	0.00002	0.007	0.0066	0.00023
OF14	Average	390	0.010	5.24	822	0.0001	0.0002	0.0001	0.81	0.002	0.0010	8.41	62.2	460	0.0010	0.00120	0.00001	0.00002	0.0070	0.0066	0.000
OF100	27-Oct-2021	385	0.272	2.96	698	0.0001	0.0008	0.0002	326	0.002	0.001	8.08	28.8	402	0.0002	0.0006	0.000005	0.00002	0.0064	0.0133	0.083
OF100	Average	385	0.272	2.96	698	0.0001	0.0008	0.0002	326	0.002	0.0010	8.08	28.8	402	0.0002	0.00060	0.00001	0.00002	0.0064	0.0133	0.083
OF32	5-Nov-2021	562	0.044	0.2	973	0.0001	0.0002	0.0001	467	0.61	0.001	7.75	11.5	534	0.0018	0.0018	0.00005	0.00005	0.0016	0.0016	0.034
OF32	Average	562	0.044	0.20	973	0.0001	0.0002	0.0001	467	0.610	0.0010	7.75	11.5	534	0.0018	0.00180	0.00005	0.00005	0.0016	0.0016	0.034
OFFB	27-Oct-2021	0.4	0.002	0.1	0.4	0.0001	0.0002	0.0001	0.51	0.002	0.001	5.45	0.05	2	0.0002	0.0002	0.00002	0.00001	0.000001	0.00004	0.00001
OFFB	Average	0	0.002	0.10	0	0.0001	0.0002	0.0001	0.51	0.002	0.0010	5.45	0.1	2	0.0002	0.00020	0.00002	0.00001	0.000001	0.00004	0.000
Overall A	verage	500	0.189	20.73	952	0.0002	0.0003	0.0002	429	0.241	0.003	7.71	31.2	547.8	0.0012	0.0049	0.00010	0.00011	0.00396	0.0044	0.076

Table 2b: Off Site Groundwater Water Chemistry Sample Results Summary by Well (OF08 to OFFB)

Client Sample ID	Date Sampled	Barium (Ba)-	Beryllium (Be)-	Beryllium (Po) Total	Bismuth (Bi)	, ,	Boron (B)-	Boron (B)-	Cadmium (Cd)-	Cadmium	Calcium (Ca)-	Calcium		Cesium (Cs)	Chromium (Cr)-	Chromium	Cobalt (Co)	Cobalt	Copper (Cu)-
		Total	Dissolved	(Be)-Total	Dissolved	Total	Dissolved	Total	Dissolved	(Cd)-Total	Dissolved	(Ca)-Total	Dissolved	Total	Dissolved	(Cr)-Total		(Co)-Total	Dissolve
Unit	PILLO	mg/L	mg/L	mg/L	mg/L	mg/L	mg/L	mg/L	mg/L	mg/L	mg/L	mg/L	mg/L	mg/L	mg/L	mg/L	mg/L	mg/L	mg/L
	PWQO			0.0011				0.20		0.0001						0.0010		0.0009	
	ODWG						5.00		0.0050		1.5.5				0.050				1.00
OF08	13-Oct-2017	0.091	0.00001	0.00001	0.00002	0.00002	0.027	0.026	0.000005	0.000005	108	110			0.0001	0.0001	0.00285	0.00289	0.0001
OF08	19-Oct-2018	0.089	0.000002	0.000001	0.000002	0.000002	0.034	0.031	0.000004	0.00001	118	122	0.000046	0.000047	0.00006	0.00006	0.00281	0.0030	0.0008
OF08	2-Oct-2019	0.002	0.000002	0.000001	0.000002	0.000024	0.025	0.026	0.0000005	0.000001	1.97	1.97	0.000021	0.00002	0.0001	0.0003	0.00012	0.00012	0.0036
OF08	29-Oct-2020	0.098	0.000002	0.0000001	0.000002	0.00001	0.031	0.029	0.000008	0.000025	112	116	0.000056	0.000055	0.00004	0.0001	0.00256	0.00267	0.0009
OF08	26-Oct-2021	0.104	0.000002	0.0000001	0.000002	0.00001	0.029	0.029	0.000018	0.000024	121	126	0.000054	0.00006	0.00001	0.00002	0.00257	0.00264	0.0016
OF08	Average	0.077	0.000004	0.000002	0.000006	0.00001	0.029	0.028	0.000007	0.000013	92.2	95.2	0.000044	0.000046	0.00006	0.00012	0.00218	0.00226	0.001
OF09	13-Oct-2017	0.108	0.00001	0.00001	0.00002	0.00002	0.059	0.070	0.000005	0.000005	99	108			0.0001	0.0001	0.00006	0.00007	0.0002
OF09	26-Sep-2018	0.114	0.000002	0.000001	0.000002	0.000002	0.07	0.063	0.000001	0.000002	102	103	0.0000095	0.0000095	0.0001	0.00004	0.00005	0.00006	0.0022
OF09	4-Oct-2019	0.106	0.000002	0.000001	0.000002	0.000002	0.055	0.062	0.0000005	0.000003	101	101	0.000012	0.000011	0.00008	0.0001	0.00009	0.00012	0.0026
OF09	28-Oct-2020	0.11	0.000002	0.0000001	0.000002	0.00001	0.068	0.061	0.000004	0.000004	98.4	102	0.000013	0.000011	0.00004	0.00006	0.00006	0.00006	0.00096
OF09	26-Oct-2021	0.112	0.000002	0.0000028	0.000002	0.00001	0.059	0.062	0.0000005	0.000003	97.1	106	0.000013	0.000014	0.00001	0.00006	0.00006	0.00007	0.0008
OF09	Average	0.110	0.000004	0.000003	0.000006	0.00001	0.062	0.064	0.000002	0.000003	99.6	104.0	0.000012	0.000011	0.00007	0.00007	0.00006	0.00008	0.001
OF10	14-Oct-2017	0.098	0.00001	0.00001	0.00002	0.00002	0.059	0.066	0.000030	0.000030	91.7	95.5			0.0003	0.0004	0.00037	0.00042	0.0755
OF10	2018	0.090	0.00001	0.00001	0.00002	0.00002	0.059	0.000	0.000030	0.000030	51.7	90.0			0.0003	0.0004	0.00037	0.00042	0.0755
OF10	4-Oct-2019	0.085	0.000002	0.000001	0.000002	0.000002	0.046	0.052	0.000037	0.000039	86.3	84.5	0.000002	0.0000005	0.0003	0.0004	0.00043	0.00043	0.245
OF10	28-Oct-2020	0.085	0.000002	0.000001	0.000002	0.000002	0.040	0.032	0.000037	0.000039	81.1	82.8	0.000002	0.0000003	0.0003	0.0004	0.00045	0.00043	0.243
OF10	26-Oct-2021	0.081	0.000002	0.0000001	0.000002	0.00001	0.051	0.074	0.000055	0.000062	77.3	81.1	0.000004	0.000002	0.00004	0.0003	0.00032	0.00052	0.0726
OF10	Average	0.0873	0.000004	0.000003	0.00001	0.00001	0.060	0.060	0.000041	0.000043	84.10	85.98	0.000003	0.000004	0.00027	0.0004	0.00044	0.00051	0.126
01 10								0.000	0.000041		04.10	00.00							
OF11	4-Oct-2018	0.060	0.000002	0.000002	0.000008	0.000014	0.08	0.099	0.00011	0.000092	99	101	0.000002	0.000002	0.0001	0.0001	0.00086	0.00062	0.0554
OF11	2-Oct-2019	0.075	0.000002	0.000001	0.000004	0.000014	0.066	0.073	0.00007	0.000088	94.8	96.6	0.000002	0.000004	0.0001	0.0002	0.00031	0.0006	0.0578
OF11	29-Oct-2020	0.11	0.000002	0.0000001	0.000002	0.00001	0.032	0.029	0.00002	0.000027	107	108	0.000006	0.000007	0.00006	0.0001	0.0011	0.00116	0.0086
OF11	27-Oct-2021	0.103	0.000002	0.0000423	0.000002	0.0002	0.044	0.043	0.000015	0.000027	103	103	0.000004	0.000025	0.00001	0.0001	0.00105	0.00127	0.0159
OF11	Average	0.087	0.000002	0.000011	0.000004	0.00006	0.056	0.061	0.000054	0.000059	101.0	102.2	0.000004	0.000010	0.00007	0.00013	0.00083	0.00091	0.034
OF12	28-Oct-2020	0.097	0.000002	0.0000001	0.000002	0.00001	0.095	0.09	0.000015	0.000014	85.4	86.6	0.000012	0.000012	0.00005	0.0001	0.00013	0.00014	0.0011
OF12	27-Oct-2021	0.085	0.000002	0.0000001	0.000002	0.00001	0.085	0.089	0.000013	0.0000014	79.4	83.3	0.0000012	0.0000095	0.00003	0.0001	0.00013	0.00014	0.0027
OF12	Average	0.0910	0.0000	0.0000	0.0000	0.0000	0.0900	0.0895	0.0000	0.0000	82.4000	84.9500	0.0000	0.0000	0.00003	0.0001	0.00012	0.00013	0.0019
01 12	Avelage	0.0010	0.0000	0.0000	0.0000	0.000	0.0000	0.0000	0.0000	0.0000	02.4000	04.5000	0.0000	0.000	0.00000	0.0001	0.0001	0.0001	0.0015
OF13	2-Nov-2020	0.136	0.000002	0.0000001	0.000002	0.00001	0.018	0.014	0.000047	0.000063	104	108	0.000013	0.000012	0.00004	0.0001	0.00064	0.00064	0.0021
OF13	27-Oct-2021	0.134	0.000002	0.0000001	0.000002	0.00001	0.016	0.016	0.000008	0.000007	94.5	97.1	0.000017	0.000016	0.00001	0.0002	0.00009	0.00011	0.0138
OF13	Average	0.135000	0.000002	0.000000	0.000002	0.000010	0.017	0.015	0.000028	0.000035	99	103	0.000015	0.00001	0.00003	0.00015	0.00037	0.00038	0.0080
OF14	27-Oct-2021	0.00026	0.000002	0.0000143	0.000002	0.00001	0.074	0.075	0.0000005	0.000001	0.24	0.26	0.000001	0.000009	0.00001	0.0001	0.000008	0.00002	0.0005
OF14	Average	0.000260	0.000002	0.000014	0.000002	0.000010	0.074	0.075	0.000001	0.000001	0	0	0.000001	0.00001	0.00001	0.00010	0.00001	0.00002	0.0005
OF100	27-Oct-2021	0.005	0.000000	0.0000000	0.000000	0.00004	0.084	0.004	0.000002	0.000004	04.4	0F 7	0.000008	0.000044	0.00004	0.0004	0.00043	0.00043	0.0024
OF100		0.085	0.000002	0.0000082	0.000002	0.00001		0.091		0.000004	81.1	85.7		0.000011	0.00001	0.0001	0.00013	0.00013	0.0034
OF100	Average	0.085000	0.000002	0.000008	0.000002	0.000010	0.084	0.091	0.000002	0.000004	81	86	0.000008	0.00001	0.00001	0.00010	0.00013	0.00013	0.0034
OF32	5-Nov-2021	0.035	0.000002	0.0000001	0.000002	0.00001	0.115	0.118	0.000005	0.000005	101	102	0.000104	0.000103	0.00001	0.00006	0.00003	0.00004	0.0098
OF32	Average	0.035000	0.000002	0.000000	0.000002	0.000010	0.115	0.118	0.000005	0.000005	101	102	0.000104	0.000103	0.00001	0.00006	0.00003	0.00004	0.0098
0132	Average	0.000000	0.000002	0.000000	0.000002	0.000010	0.110	0.110	0.00000	0.000003	101	102	0.000104	0.00010	0.00001	0.00008	0.00003	0.00004	0.0030
OFFB	27-Oct-2021	0.00006	0.000004	0.000002	0.000008	0.00001	0.002	0.004	0.0000005	0.000001	0.04	0.05	0.000002	0.000002	0.00001	0.00004	0.000002	0.000005	0.0000
OFFB	Average	0.000060	0.000004	0.000002	0.000008	0.000010	0.002	0.004	0.000001	0.000001	0	0	0.000002	0.00000	0.00001	0.00004	0.00000	0.00001	0.0000
	verage	0.078	0.000003	0.000003	0.000006	0.000011	0.078	0.081	0.000013	0.000016	91.90	93.77	0.000031	0.000032	0.00008	0.00020	0.00049	0.00052	0.0388

Table 2b: Off Site Groundwater Water Chemistry Sample Results Summary by Well (OF08 to OFFB)

Table 2b: Off Site Gr	oundwater wate	r Chemistry s	sample Kesul	ts Summary	by Well (OF	8 to OFFB)													
		Copper	Iron (Fe)-	Iron (Fe)-	Lead (Pb)-	Lead (Pb)-	Lithium (Li)-	Lithium (Li)-	Magnesium	Magnesiu	Manganese	Manganese	Mercury	Mercury	Molybdenum	Molybdenum	Nickel (Ni)-	Nickel (Ni)-	Phosphorus
Client Sample ID	Date Sampled	(Cu)-Total	Dissolved	Total	Dissolved	Total	Dissolved	Total	(Mg)-	m (Mg)-	(Mn)-	(Mn)-Total	(Hg)-	(Hg)-Total	(Mo)-	(Mo)-Total	Dissolved	Total	(P)-Dissolved
		(Cu)-Total	Dissolved	Total	Dissolved	Total	Dissolved	Total	Dissolved	Total	Dissolved	(WIII)-Total	Dissolved	(Hg)-Total	Dissolved	(IVIO)-TOTAL	Dissolved	Total	(F)-Dissolved
Unit		mg/L	mg/L	mg/L	mg/L	mg/L	mg/L	mg/L	mg/L	mg/L	mg/L	mg/L	mg/L	mg/L	mg/L	mg/L	mg/L	mg/L	mg/L
	PWQO	0.0050		0.30		0.0010				172				0.00020		0.040		0.025	
	ODWG		15		0.010								0.0010	4	*	1			1
OF08	13-Oct-2017	0.0005	2.03	2.09	0.00009	0.0002	0.009	0.009	32.9	32.2	0.465	0.454	0.000002	0.000002	0.0009	0.00098000	0.0022	0.0022	
OF08	19-Oct-2018	0.0029	1.82	2.04	0.0001	0.0003	0.01	0.009	36.3	38.3	0.501	0.519	0.000001	0.000001	0.001	0.0011	0.0022	0.0022	
OF08	2-Oct-2019	0.0116	0.048	0.056	0.000225	0.0016	0.012	0.012	1.3	1.23	0.0132	0.0131	0.000005	0.000005	0.0014	0.0014	0.0014	0.0019	0.002
OF08	29-Oct-2020	0.0033	1.62	1.61	0.00009	0.0002	0.01	0.011	35.5	37.2	0.411	0.422	0.000005	0.000005	0.00098	0.0011	0.0019	0.002	0.005
OF08	26-Oct-2021	0.002	0.0005	1.78	0.00001	0.0001	0.011	0.01	35.4	38.3	0.435	0.404	0.000005	0.000005	0.000994	0.001	0.0023	0.0023	0.005
OF08	Average	0.0041	1.104	1.515	0.00010	0.0005	0.010	0.010	28.3	29.4	0.365	0.362	0.000004	0.000004	0.0011	0.0011	0.0020	0.0021	0.004
0.00	, troining c	Ciccani		1.0.10	0.00010		0.0.0	0.0.0	20.0	2011	0.000	0.002	0.00000	0.00000	0.0011	0.0011	0.0020		0.001
OF09	13-Oct-2017	0.0013	2.09	2,75	0.00001	0.00003	0.053	0.052	63.0	66.0	0.381	0.393	0.000002	0.000002	0.0050	0.0057	0.0003	0.0004	
OF09	26-Sep-2018	0.0042	2.4	2.57	0.00002	0.00001	0.047	0.053	68.4	68.9	0.449	0.417	0.000001	0.000001	0.0055	0.0052	0.0002	0.0003	
OF09	4-Oct-2019	0.0029	0.837	0.98	0.000005	0.000005	0.052	0.05	65.6	64.6	0.317	0.302	0.000005	0.000005	0.0054	0.0054	0.0006	0.0008	0.002
OF09	28-Oct-2020	0.0034	2.39	2.87	0.00001	0.00006	0.049	0.051	67.5	68.6	0.408	0.421	0.000005	0.000005	0.0053	0.0056	0.0002	0.0003	0.005
OF09	26-Oct-2021	0.0228	0.001	1.90	0.00001	0.00124	0.054	0.05	62.2	66.2	0.397	0.405	0.000005	0.000005	0.0052	0.0054	0.0002	0.0051	0.005
OF09	Average	0.0069	1.544	2.214	0.00001	0.0003	0.051	0.051	65.3	66.9	0.390	0.388	0.000004	0.000004	0.0053	0.0055	0.0003	0.0014	0.004
	Ť																		
OF10	14-Oct-2017	0.0805	0.01	0.070	0.0004	0.0008	0.018	0.018	42.9	44.7	0.0027	0.0051	0.000006	0.000008	0.0027	0.0030	0.0067	0.0070	
OF10	2018						Ţ												
OF10	4-Oct-2019	0.25	0.008	0.038	0.00123	0.0016	0.015	0.015	42.5	41.8	0.0021	0.0024	0.000005	0.000005	0.0031	0.0031	0.0055	0.0056	0.002
OF10	28-Oct-2020	0.12	0.003	0.034	0.00122	0.0017	0.017	0.018	40.5	41.3	0.0046	0.0064	0.000005	0.000005	0.003	0.0031	0.0059	0.006	0.005
OF10	26-Oct-2021	0.0957	0.005	0.388	0.00002	0.0025	0.015	0.013	34.3	36.6	0.0725	0.104	0.000005	0.000005	0.0027	0.0026	0.0041	0.0041	0.03
OF10	Average	0.137	0.007	0.133	0.00072	0.00162	0.016	0.016	40.05	41.10	0.0205	0.0295	0.000005	0.000006	0.0029	0.0030	0.0056	0.0057	0.01
OF44	4 Oct 2019	0.0500	0.457	0.450	0.0000	0.0006	0.016	0.014	E4 2	40.0	0.054	0.0274	0.000005	0.000004	0.0024	0.000	0.0064	0.0057	
OF11	4-Oct-2018	0.0588	0.157	0.152	0.0008	0.0006	0.016	0.014	51.3	49.9	0.054	0.0374	0.000005	0.000001	0.0031	0.003	0.0061	0.0057	0.000
OF11	2-Oct-2019	0.127	0.04	0.190	0.000625	0.0019	0.014	0.015	40.8	43.3	0.0182	0.0358	0.000005	0.000005	0.0018	0.0022	0.0057	0.0082	0.008
OF11	29-Oct-2020	0.0147	0.854	1.10	0.0001	0.0008	0.024	0.025	68.8	70.2	0.199	0.201	0.000005	0.000005	0.0047	0.0049	0.0029	0.0031	0.005
OF11	27-Oct-2021	0.0307	0.002	1.22	0.00001	0.0004	0.023	0.023	59.2	64.6	0.171	0.177	0.000005	0.000005	0.0053	0.0054	0.0059	0.0065	0.005
OF11	Average	0.0578	0.263	0.666	0.00038	0.0009	0.019	0.019	55.0	57.0	0.111	0.113	0.000005	0.000004	0.0037	0.0039	0.0052	0.0059	0.006
OF12	28-Oct-2020	0.0099	0.582	0.644	0.00001	0.0002	0.034	0.036	34.6	35.1	0.342	0.358	0.000005	0.000005	0.0042	0.0045	0.0021	0.0022	0.125
OF12	27-Oct-2021	0.0091	0.001	1.200	0.00001	0.0003	0.037	0.036	29.9	32.9	0.399	0.418	0.000005	0.000005	0.0041	0.004	0.0005	0.0005	0.005
OF12	Average	0.0095	0.2915	0.922	0.0000	0.0002	0.0355	0.0360	32.2500	34.0000	0.3705	0.3880	0.0000	0.0000	0.0042	0.0043	0.0013	0.0014	0.0650
0112	Average	0.0000	0.2010	0.022	0.000	0.0002	0.0000	0.0000	02.2000	04.0000	0.0700	0.000	0.000	0.0000	0.0042	0.0040	0.0010	0.0014	0.0000
OF13	2-Nov-2020	0.0039	0.587	1.48	0.00001	0.00004	0.026	0.028	64.1	67.1	0.449	0.468	0.000005	0.000005	0.0071	0.0075	0.0059	0.0062	0.005
OF13	27-Oct-2021	0.0214	0.0005	0.62	0.00001	0.00004	0.03	0.029	54.3	61.4	0.0129	0.0148	0.000005	0.000005	0.0058	0.0059	0.0013	0.0013	0.005
OF13	Average	0.013	0.29	1.05	0.00001	0.00004	0.028	0.03	59.2	64.3	0.23	0.24	0.000005	0.000005	0.0065	0.0067	0.0036	0.0038	0.0050
OF14	27-Oct-2021	0.0006	0.023	0.031	0.00001	0.00001	0.047	0.046	0.05	0.068	0.0016	0.0018	0.000005	0.000005	0.0023	0.0022	0.0001	0.0001	0.005
OF14	Average	0.001	0.02	0.03	0.00001	0.00001	0.047	0.05	0.1	0.1	0.00	0.00	0.000005	0.000005	0.0023	0.0022	0.0001	0.0001	0.0050
		2.341																	
OF100	27-Oct-2021	0.0047	0.002	1.22	0.00001	0.00026	0.037	0.036	29.9	33.3	0.39	0.407	0.000005	0.000005	0.0041	0.0041	0.0005	0.0005	0.005
OF100	Average	0.005	0.002	1.22	0.00001	0.00026	0.037	0.04	29.9	33.3	0.39	0.41	0.000005	0.000005	0.0041	0.0041	0.0005	0.0005	0.0050
0, 100	Average	0.000	0.00	1 (6)6.	0.00001	0.00020	0.007	0.04	20.0	55.5	0.00	0.41	0.00000	5.555555	0.0041	0.0041	0.000	0.000	0.000
OF32	5-Nov-2021	0.0176	0.0005	0.01	0.0001	0.00051	0.03	0.027	52	50.8	0.0498	0.0594	0.000005	0.000005	0.0036	0.0037	0.0004	0.0002	0.005
OF32	Average	0.0176	0.00	0.01	0.00010	0.00051	0.030	0.027	52.0	50.8	0.0490	0.0554	0.000005	0.000005	0.0036	0.0037	0.0004	0.0002	0.0050
0132	Average	0.010	0.00	0.01	0.00010	0.00001	0.030	0.03	52.0	50.0	0.00	0.00	0.00000	0.000000	0.0036	0.0037	0.0004	0.0002	0.0000
OFFB	27-Oct-2021	0.00002	0.0005	0.002	0.00004	0.00001	0.0002	0.0004	0.0005	0.013	0.00002	0.0000	0.000005	0.000005	0.000008	0.000005	0.00002	0.00002	0.005
		0.00002	0.0005		0.00001							0.0002	0.000005						
OFFB	Average	0.000	0.00	0.00	0.00001	0.00001	0.000	0.00	0.0	0.0	0.00	0.00	0.000005	0.000005	0.0000	0.0000	0.0000	0.0000	0.0050
0		0.0400	0.050	4 00 11	0.00000	0.0045	0.000	0.004	40.00	47.04	0.050	0.050	0.000001	0.00000	0.0000	0.0000		0.000	1 00001
Overall A	verage	0.0468	0.859	1.2341	0.00092	0.0015	0.030	0.031	46.36	47.31	0.250	0.253	0.000004	0.000004	0.0032	0.0033	0.0023	0.0025	0.0094

Table 2b: Off Site Groundwater Water Chemistry Sample Results Summary by Well (OF08 to OFFB)

Table 2b. Off Site Git	Juliawater water	Chemistry San	ipic itesuits st	uniniary by vv	0 00 00 0	וטוויי													
Client Sample ID	Date Sampled	Phosphorus	Potassium (K)-	Potassium	Rubidium (Rb)-	Rubidium	Selenium (Se)-	Selenium	Silicon (Si)-	Silicon (Si)-	Silver (Ag)-	Silver (Ag)-	Sodium (Na)-	Sodium (Na)-	Strontium (Sr)-	Strontium	Sulfur (S)-	Sulfur (S)-	Tellurium (Te)-
	· ·	(P)-Total	Dissolved	(K)-Total	Dissolved	(Rb)-Total	Dissolved	(Se)-Total	Dissolved	Total	Dissolved	Total	Dissolved	Total	Dissolved	(Sr)-Total	Dissolved	Total	Dissolved
Unit		mg/L	mg/L	mg/L	mg/L	mg/L	mg/L	mg/L	mg/L	mg/L	mg/L	mg/L	mg/L	mg/L	mg/L	mg/L	mg/L	mg/L	mg/L
	PWQO	0.03						0.10				0.00010							
	ODWG						0.050												
OF08	13-Oct-2017	0.0029	2.74	2.74			0.0002	0.0002		- 12	0.00001	0.00001	10.7	10.4	0.207	0.219			0.00003
OF08	19-Oct-2018	0.0005	2.81	2.89	0.00295	0.00323	0.000035	0.00007	9.98	10	0.0000005	0.000001	11	11.8	0.213	0.223	3.5	3.8	0.000015
OF08	2-Oct-2019	0.005	7.78	7.54	0.00247	0.00256	0.00008	0.000075 0.000085	8.75	8.74	0.0000005	0.000001	214	207	0.0035	0.0033	3.3	3.5	0.000005
OF08 OF08	29-Oct-2020 26-Oct-2021	0.01 0.015	3.12 3.14	3.34 3.27	0.00314 0.00335	0.00327 0.00304	0.00011	0.000085	9.39 9.42	10.2 9.72	0.000009	0.00001	12.6 16	12.9 16.4	0.231 0.248	0.235 0.246	3.6 4.2	3.6 4.2	0.00001
OF08	Average	0.013	3.92	3.96	0.00333	0.00304	0.00000	0.000033	9.42	9.72	0.000004	0.000005	52.9	51.7	0.240	0.246	3.7	3.8	0.00001
0100	Avelage	0.007	0.52	3.50	0.00230	0.00000	0.00010	0.00010	3.4	3.1	0.000004	0.00000	32.3	01.7	0.101	0.100	5.7	3.0	0.00001
OF09	13-Oct-2017	0.0168	5.39	5.50			0.0002	0.0002			0.00001	0.00001	15.1	15.6	0.512	0.574			0.00002
OF09	26-Sep-2018	0.014	5.49	5.63	0.00135	0.00153	0.000025	0.000035	12.3	12.8	0.0000005	0.000001	15.1	16.2	0.558	0.529	11.6	13	0.000025
OF09	4-Oct-2019	0.005	5.13	5.02	0.00148	0.00148	0.000055	0.00006	11.6	11.6	0.0000005	0.000001	15.1	15.4	0.504	0.514	11.3	10.7	0.00001
OF09	28-Oct-2020	0.030	5.67	5.75	0.00151	0.00147	0.000025	0.00004	12.1	13.2	0.000001	0.00024	15.2	15.9	0.542	0.547	11.8	11.4	0.00004
OF09	26-Oct-2021	0.025	5.63	5.68	0.00149	0.00142	0.000035	0.00004	12.7	13.2	0.0000005	0.000003	15.9	15.5	0.522	0.552	12.8	14.2	0.00001
OF09	Average	0.018	5.46	5.52	0.00146	0.00148	0.00007	0.00008	12.2	12.7	0.000003	0.000051	15.3	15.7	0.528	0.543	11.9	12.3	0.00002
OF10	14-Oct-2017	0.0076	3.39	3.49			0.0016	0.0016			0.00001	0.00001	49.1	50.6	0.145	0.162			0.00001
OF10	2018																		
OF10	4-Oct-2019	0.005	3.23	3.07	0.00063	0.00053	0.00125	0.00119	10.9	10.6	0.0000005	0.000005	38.1	37.8	0.139	0.14	3	2.9	0.00001
OF10	28-Oct-2020	0.015	3.85	3.91	0.00042	0.00039	0.002	0.00166	11.6	12.7	0.000002	0.000008	51.3	54.3	0.138	0.143	7	7.2	0.00001
OF10	26-Oct-2021	0.065	3.79	3.79	0.00072	0.00068	0.00131	0.00125	11	11.2	0.0000005	0.00001	34.3	34	0.159	0.156	3.6	3.6	0.00001
OF10	Average	0.0232	3.57	3.57	0.00059	0.00053	0.00154	0.00143	11.2	11.5	0.00000	0.00001	43	44	0.1453	0.1503	4.5	4.6	0.00001
OF11	4-Oct-2018	0.0065	0.79	0.67	0.0008	0.00066	0.0004	0.0005	9.01	8.98	0.0000005	0.000002	4.85	4.5	0.178	0.173	2.2	2.1	0.000005
OF11	2-Oct-2019	0.005	0.96	1.01	0.00063	0.00077	0.00034	0.00044	8.76	9	0.000001	0.000002	4.22	4.44	0.169	0.176	0.8	0.8	0.000005
OF11	29-Oct-2020	0.015	1.59	1.64	0.00188	0.00193	0.0003	0.0003	11.6	12.7	0.000002	0.000005	6.68	6.98	0.258	0.264	2.2	2.8	0.00002
OF11	27-Oct-2021	0.01	1.28	1.3	0.00154	0.00143	0.00024	0.000395	11.6	11.8	0.0000005	0.00003	6.37	6.45	0.244	0.238	2.8	3	0.00001
OF11	Average	0.009	1.16	1.16	0.00121	0.00120	0.00032	0.00041	10.2	10.6	0.000001	0.000010	5.5	5.6	0.212	0.213	2.0	2.2	0.00001
OF12	28-Oct-2020	0.080	5.19	5.21	0.0015	0.00158	0.000015	0.000025	11.1	12	0.00002	0.00001	18.4	19.8	0.606	0.642	7.6	7.4	0.00001
OF12	27-Oct-2021	0.025	4.48	4.49	0.00141	0.00138	0.000015	0.00006	11.8	12	0.0000005	0.000001	20.1	20.1	0.578	0.58	9.8	10.2	0.00001
OF12	Average	0.0525	4.8350	4.8500	0.0015	0.0015	0.0000	0.0000	11.4500	12.0000	0.0000	0.0000	19.2500	19.9500	0.5920	0.6110	8.7000	8.8000	0.0000
OF13	2-Nov-2020	0.015	3.52	3.76	0.00372	0.00389	0.00022	0.000175	11.3	12	0.000001	0.000001	11	11.4	0.184	0.189	6	6	0.00001
OF13	27-Oct-2021	0.01	4.22	4.17	0.00454	0.00431	0.00361	0.00313	11.2	11.7	0.0000005	0.000001	9.4	9.63	0.165	0.169	6.4	7	0.00001
OF13	Average	0.013	3.87	3.97	0.00413	0.00410	0.00192	0.00165	11.25	11.85	0.000001	0.000001	10.2	10.5	0.175	0.179	6.2	6.50	0.00001
													1						
OF14	27-Oct-2021	0.015	0.33	0.35	0.00015	0.00018	0.00002	0.00006	11.3	11.5	0.0000005	0.000001	206	215	0.001	0.00099	21.6	22.6	0.00001
OF14	Average	0.015	0.33	0.35	0.00015	0.00018	0.00002	0.00006	11.30	11.50	0.000001	0.000001	206.0	215.0	0.001	0.001	21.6	22.60	0.00001
OF100	27-Oct-2021	0.025	4.64	4.46	0.00143	0.00137	0.000015	0.000035	11.9	12.3	0.0000005	0.000001	20	20.7	0.579	0.59	10	10.6	0.00001
OF100	Average	0.025	4.64	4.46	0.00143	0.00137	0.00002	0.00004	11.90	12.30	0.000001	0.000001	20.0	20.7	0.579	0.590	10.0	10.60	0.00001
OF32	5-Nov-2021	0.005	4.03	3.85	0.00631	0.00628	0.00034	0.00032	12.1	12.4	0.000001	0.000001	41.9	42.1	0.667	0.683	3.8	4.4	0.00001
OF32	Average	0.005	4.03	3.85	0.00631	0.00628	0.00034	0.00032	12.10	12.40	0.000001	0.000001	41.9	42.1	0.667	0.683	3.8	4.40	0.00001
OFFR	07 Oct 0004	0.04	0.04	0.04	0.000000	0.000000	0.000005	0.000005	0.05	0.00	0.000000	0.000004	0.05	0.07	0.0000	0.0000	0.0	0.0	0.00004
OFFB	27-Oct-2021	0.01	0.01	0.01	0.000002	0.000006	0.000005	0.000025	0.05	0.06	0.000002	0.000001	0.05	0.07	0.0002	0.0003	0.2	0.2	0.00001
OFFB	Average	0.010	0.01	0.01	0.00000	0.00001	0.00001	0.00003	0.05	0.06	0.000002	0.000001	0.1	0.1	0.000	0.000	0.2	0.20	0.00001
Overall Av	verage	0.0211	4.06	4.08	0.00203	0.00203	0.00058	0.00052	10.51	10.82	0.000007	0.000022	50.1	50.4	0.442	0.452	10.6	10.9	0.00002
Overall A		0.0211	4.00	4.00	0.00203	0.00200	0.0000	0.00002	10.01	10.02	0.000007	0.000022	1 55.1	55.4	0.442	0.402	10.0	10.5	0.00002

Table 2b: Off Site Groundwater Water Chemistry Sample Results Summary by Well (OF08 to OFFB)

Client Sample ID	Date Sampled	Tellurium (Te)-Total	Thallium (TI)- Dissolved	Thallium (TI)- Total	Thorium (Th)- Dissolved	Thorium (Th)- Total	Tin (Sn)- Dissolved	Tin (Sn)- Total	Titanium (Ti)- Dissolved	Titanium (Ti)- Total	Tungsten (W)- Dissolved	Tungsten (W)-Total	Uranium (U)- Dissolved	Uranium (U)- Total	Vanadium (V)- Dissolved	Vanadium (V)-Total	Zinc (Zn)- Dissolved	Zinc (Zn)- Total	Zirconium (Zr)- Dissolved
Unit		mg/L	mg/L	mg/L	mg/L	mg/L	mg/L	mg/L	mg/L	mg/L	mg/L	mg/L	mg/L	mg/L	mg/L	mg/L	mg/L	mg/L	mg/L
	PWQO			0.00030										0.0050		0.0060		0.020	
	ODWG												0.020						
OF08	13-Oct-2017	0.00003	0.000002	0.000002			0.00002	0.00002	0.00005	0.00005	0.00002000	0.00003	0.0009	0.00099	0.0001	0.00005	0.0350	0.0355	0.00002
OF08	19-Oct-2018	0.00004	0.0000001	0.0000002	0.000002	0.000001	0.000005	0.00001	0.00002	0.00006	0.000026	0.000034	0.001	0.001	0.0002	0.0002	0.06	0.0386	0.000014
OF08	2-Oct-2019	0.00001	0.0000001	0.0000002	0.000002	0.000001	0.000005	0.0001	0.00002	0.00002	0.000028	0.0000	0.0008	0.0009	0.00008	0.0001	0.0114	0.0134	0.00001
OF08	29-Oct-2020	0.00002	0.000004	0.000005	0.00001	0.00001	0.000005	0.00005	0.00002	0.00006	0.00002	0.0000	0.0011	0.0012	0.0001	0.0001	0.0224	0.0275	0.00001
OF08	26-Oct-2021	0.00002	0.000002	0.000005	0.00001	0.00001	0.000005	0.00003	0.00002	0.00002	0.000012	0.0000	0.0010	0.0010	0.00002	0.0001	0.0082	0.0055	0.00001
OF08	Average	0.00002	0.000002	0.000002	0.00001	0.00001	0.00001	0.00004	0.00003	0.0000	0.00002	0.00002	0.001	0.0010	0.00010	0.00010	0.0274	0.0241	0.00001
OF09	13-Oct-2017	0.0001	0.000002	0.000002			0.00002	0.00002	0.00005	0.0009	0.00006000	0.00009	0.0021	0.0023	0.00005	0.00005	0.0055	0.0060	0.0002
OF09		0.00001	0.000002	0.000002	0.000002	0.000004	0.000002	0.00002	0.00003	0.0009	0.000076	0.00009	0.0021	0.0023	0.00008	0.0003	0.0055	0.0074	0.0002
OF09	26-Sep-2018 4-Oct-2019	0.00004	0.0000001	0.00000012	0.000002	0.000004	0.000005	0.00001	0.00002	0.0002	0.000076	0.00007	0.0013	0.0014	0.0000	0.0003	0.0076	0.0074	0.00020
OF09	28-Oct-2020	0.00004	0.0000001	0.0000002	0.000002	0.00001	0.000005	0.00002	0.00002	0.0001	0.000068	0.0001	0.0043	0.0047	0.00001	0.0002	0.0136	0.0136	0.00020
OF09	26-Oct-2021	0.00004	0.000002	0.000005	0.00001	0.00001	0.000005	0.00009	0.00002	0.0003	0.000068	0.0001	0.0018	0.0018	0.00002	0.0001	0.0026	0.0103	0.00020
OF09	Average	0.00004	0.000002	0.000003	0.00001	0.00001	0.00001	0.00010	0.00003	0.0002	0.00007	0.00008	0.0018	0.0018	0.00002	0.00015	0.0020	0.0119	0.00018
	Average	0.0000	0.000001	0.00000	0.00001	0.00001	0.00001	0.00010	0.0000	0.0000	0.00007	0.0000	0.002	0.0024	0.0000	0.00010	0.000	0.0113	0.00010
OF10	14-Oct-2017	0.00003	0.000002	0.000004			0.00002	0.00004	0.00005	0.0005	0.00001	0.00001	0.0019	0.0021	0.0007	0.0008	0.0335	0.0335	0.0001
OF10	2018																		
OF10	4-Oct-2019	0.00001	0.0000001	0.0000002	0.000002	0.000001	0.000005	0.00007	0.00002	0.0003	0.000006	0.0000	0.0016	0.0017	0.0007	0.0008	0.0614	0.0616	0.00010
OF10	28-Oct-2020	0.00004	0.000006	0.000005	0.00001	0.00001	0.00001	0.0001	0.00002	0.0003	0.000002	0.0000	0.0019	0.0020	0.0005	0.0006	0.0440	0.052	0.00009
OF10	26-Oct-2021	0.00002	0.000004	0.000005	0.00001	0.00001	0.000005	0.0003	0.00002	0.0004	0.000008	0.0000	0.0016	0.0015	0.0005	0.0008	0.0294	0.032	0.00009
OF10	Average	0.00003	0.000003	0.000004	0.00001	0.00001	0.0000	0.0001	0.0000	0.0004	0.00001	0.00001	0.0018	0.0018	0.001	0.0008	0.0421	0.0448	0.0001
OF11	4-Oct-2018	0.00001	0.000005	0.0000038	0.000002	0.000005	0.00001	0.00002	0.00006	0.0003	0.000002	0.000002	0.0025	0.0025	0.0004	0.0005	0.414	0.22	0.0002
OF11	2-Oct-2019	0.00001	0.0000001	0.0000034	0.000002	0.000001	0.000001	0.00002	0.00006	0.0003	0.000002	0.0000	0.0023	0.0023	0.0004	0.0005	0.2440	0.336	0.0002
OF11	29-Oct-2020	0.00004	0.000004	0.000005	0.00001	0.00001	0.00001	0.00004	0.00002	0.0004	0.000002	0.0000	0.0013	0.0028	0.0002	0.0003	0.0682	0.0685	0.00020
OF11	27-Oct-2021	0.00004	0.000002	0.00015	0.00001	0.00005	0.000005	0.0001	0.00004	0.0002	0.000004	0.00007	0.0026	0.0025	0.00008	0.0003	0.1010	0.138	0.00020
OF11	Average	0.00003	0.000003	0.000041	0.00001	0.00002	0.00001	0.00009	0.00005	0.0003	0.00000	0.00002	0.002	0.0025	0.00030	0.00040	0.2068	0.1906	0.00023
	Ť									0.000				0.0020				0.1000	
OF12	28-Oct-2020	0.00006	0.000002	0.000005	0.00001	0.00001	0.00001	0.00006	0.00002	0.0001	0.00007	0.0001	0.0125	0.0131	0.0002	0.0002	0.0236	0.027	0.00009
OF12	27-Oct-2021	0.00004	0.000002	0.000005	0.00001	0.00001	0.000005	0.00001	0.00004	0.00006	0.000058	0.0001	0.0139	0.0135	0.00008	0.0002	0.0042	0.013	0.00004
OF12	Average	0.0001	0.0000	0.0000	0.0000	0.0000	0.0000	0.0000	0.0000	0.0001	0.0001	0.0001	0.0132	0.0133	0.0001	0.0002	0.0139	0.0200	0.0001
OF13	2-Nov-2020	0.00002	0.00001	0.00002	0.00001	0.00001	0.000005	0.00002	0.00002	0.00007	0.00001	0.0000	0.0031	0.0033	0.00008	0.0003	0.0604	0.064	0.00007
OF13	27-Oct-2021	0.00002	0.000004	0.000005	0.00001	0.00001	0.000005	0.00001	0.00002	0.0001	0.000001	0.0000	0.0030	0.0030	0.0002	0.0004	0.0302	0.036	0.00005
OF13	Average	0.0000200	0.0000070	0.0000125	0.000010	0.000010	0.000005	0.00002	0.00002	0.00009	0.00001	0.0000	0.0031	0.00315	0.00014	0.0004	0.0453	0.0500	0.00006
01 10	Aveluge	0.0000200	0.0000070	0.0000120	0.000010	0.000010	0.00000	0.00002	0.00002	0.0000	0.00001	0.0000	0.0001	0.00010	0.00014	0.0004	0.0400	0.0000	0.0000
OF14	27-Oct-2021	0.00002	0.000002	0.000005	0.00001	0.00001	0.000005	0.00002	0.00002	0.00006	0.000046	0.00008	0.0015	0.0015	0.00008	0.0003	0.0084	0.0085	0.00006
OF14	Average	0.0000200	0.0000020	0.0000050	0.000010	0.000010	0.000005	0.00002	0.00002	0.00006	0.00005	0.0001	0.0015	0.00150	0.00008	0.0003	0.0084	0.0085	0.00006
<u> </u>	Aveluge	3.0000200	0.0000020	0.000000	0.000010	0.000010	3.00000	J.55002	0.0002	0.0000	0.0000	0.0001	0.0010	0.00100	0.0000	0.000	0.0004	0.000	0.0000
OF100	27-Oct-2021	0.00006	0.000002	0.000005	0.00001	0.00001	0.000005	0.00004	0.00002	0.00008	0.000064	0.00007	0.0138	0.0136	0.0001	0.0003	0.0054	0.0115	0.000042
OF100	Average	0.0000600	0.0000020	0.0000050	0.000010	0.000010	0.000005	0.00004	0.00002	0.00008	0.00006	0.0001	0.0138	0.01360	0.00010	0.0003	0.0054	0.0115	0.000042
01 100	Aveluge	3.000000	0.0000020	0.000000	0.000010	0.000010	3.00000	0.00004	0.00002	0.0000	0.0000	0.0001	0.0100	0.01000	0.00010	0.000	0.0004	0.0110	0.0004
OF32	5-Nov-2021	0.00006	0.00002	0.00002	0.00004	0.00002	0.000005	0.00003	0.00002	0.0002	0.000128	0.00009	0.0088	0.0084	0.0009	0.0009	0.004	0.007	0.0005
	Average	0.0000600	0.0000200	0.0000200	0.000040	0.00002		0.00003	0.00002	0.00020	0.000120	0.0001	0.0088	0.00840	0.00090	0.0009	0.0040	0.0070	0.00050
		3,00000	0.0000200		0.000040	0.000020	3.00000	3.53003	0.00002	0.00020	5.55616	0.0001	0.000	0.00040	0.0000	3.5555	3.5545	0.0070	
OF32	Average			1															
OF32		0.00002	0.00001	0.000005	0.00001	0.00001	0.000025	0.00005	0.00002	0.00001	0.000002	0.00001	0.000001	0.000006	0.00002	0.00005	0.0002	0.0005	0.000006
OF32 OFFB	27-Oct-2021	0.00002	0.00001	0.000005	0.00001	0.00001 0.000010		0.00005	0.00002	0.00001 0.00001	0.000002	0.00001	0.000001	0.000006	0.00002	0.00005	0.0002	0.0005	
OF32		0.00002 <b>0.0000200</b>	0.00001 <b>0.0000100</b>	0.000005 0.0000050	0.00001 0.000010	0.00001 0.000010	0.000025 0.000025	0.00005 0.00005	0.00002 0.00002	0.00001 0.00001	0.000002 0.00000	0.00001 0.0000	0.000001 0.0000	0.000006 0.00001	0.00002 0.00002	0.00005 0.0001	0.0002 0.0002	0.0005 0.0005	0.000006 0.00001

Table 2b: Off Site Groundwater Water Chemistry Sample Results Summary by Well (OF08 to OFFB)

Table 2b: Off Site Gro	undwater water	Cnemistry Sai
Client Sample ID	Date Sampled	Zirconium (Zr)-Total
Unit		mg/L
	PWQO	
	ODWG	
OF08	13-Oct-2017	0.00002
OF08	19-Oct-2018	0.000016
OF08	2-Oct-2019	0.00003
OF08	29-Oct-2020	0.00001
OF08	26-Oct-2021	0.00002
OF08	Average	0.00002
OF09	13-Oct-2017	0.0002
OF09	26-Sep-2018	0.0002
OF09	4-Oct-2019	0.00020
OF09	28-Oct-2020	0.00020
OF09	26-Oct-2021	0.00020
OF09	Average	0.00020
OF10	14-Oct-2017	0.0001
OF10	2018	
OF10	4-Oct-2019	0.00010
OF10	28-Oct-2020	0.00010
OF10	26-Oct-2021	0.00010
OF10	Average	0.0001
OF11	4-Oct-2018	0.0002
OF11	2-Oct-2019	0.00030
OF11	29-Oct-2020	0.00020
OF11	27-Oct-2021	0.00050
OF11	Average	0.00030
OF12	28-Oct-2020	0.00008
OF12	27-Oct-2021	0.00009
OF12	Average	0.0001
OF13	2-Nov-2020	0.00010
OF13	27-Oct-2021	0.00010
OF13	Average	0.00010
5	711011190	0.00010
OF14	27-Oct-2021	0.00009
OF14	Average	0.00009
OF100	27-Oct-2021	0.0001
OF100	Average	0.00010
OF32	5-Nov-2021	0.0005
OF32	Average	0.00050
OFFB	27-Oct-2021	0.000004
OFFB	Average	0.00000
Overall Av	verage	0.00018
2.01uii A		0.00010